Workbook

Fiona Davis





11,3%

Yummy	Food!	(4)

Lesson 1 Vocabulary

1 Look, read, and check (🗸).

1			3	
	coconuts	apples	kiwis	
	watermelons	pears	oranges	
4	**	5	6	
	pineapples	oranges	kiwis	
	apples	bananas	coconuts	


2 Look and write.

(E)	

Lesson 2 Grammar

Try It, Dan! Lesson 3 Story

1 Look and circle.



Does Bill like watermelons?

Yes, he does. / No, he doesn't.



Does Grace like bananas?

Yes, she does. / No, she doesn't.



Does Alice like kiwis?

Yes, she does. / No, she doesn't.



Does Lucy like apples?

Yes, she does. / No, she doesn't.

2 Look, read, and write.



Does Anna like oranges?



Does Anna like coconuts?



Does Anna like pineapples?





1 Look and circle Yes or No.



Is Alex's birthday on Friday?

Yes / No



Does Alex make a banana cake?

Yes / No



Does Nancy make an apple cake?

Yes / No



Does Dan try the ice-cream cake? Yes / No

2 Look and check (). Who tries ice-cream cake?







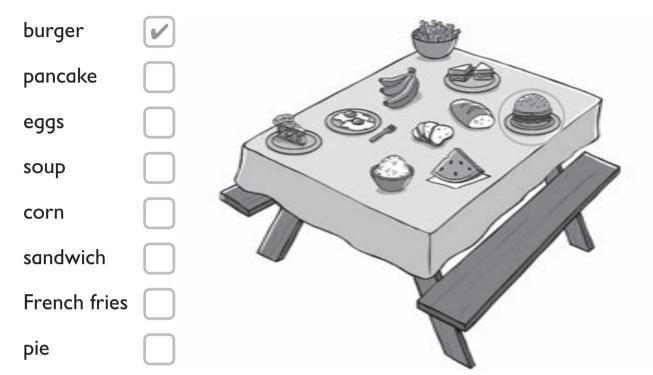


Student Book page 45 Student Book pages 46–47 Unit

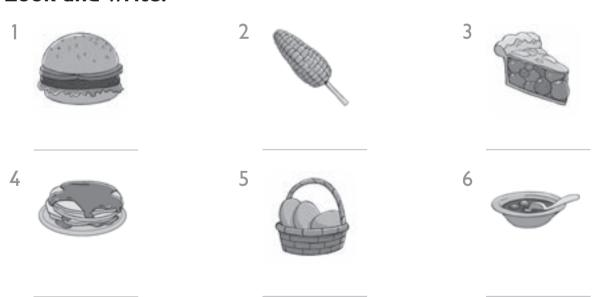
Lesson 4 Vocabulary

Lesson 5 Grammar


1 Read, find, and check (🗸).



2 Look and write.



1 Read and write.



2 Unscramble.



1 breakfast? / want / do / What / you / for

want / I / eggs, / please.

2 for / do / you / dinner? / want / What


burger, / please. / want / I / a

Lesson 6 Science

1 Read, circle, and write.

(ground) plant (grow There are watermelon seeds on the ground . 2 (flower seed plant A watermelon is black. The _____ grows into a plant. 3 (plant seed has grows flowers. The Then the has fruit. watermelon grows has The seed into a plant. The plant grows into a

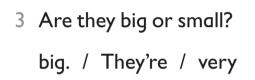
2 Look and number in order. Write 1-6.



1 Look, read, and unscramble.

1 What's your favorite fruit?
favorite / my / Watermelons / are / fruit.

2 What color are they?
green / They're / red. / and





2 Read. Then write about your favorite fruit.

_____ are my favorite fruit.

2 What color are they?

They're ______.

1 What's your favorite fruit?

3 Are they big or small?

They're ______.



Lesson 8 Phonics

Short e

Progress Tracker

1 Look, read, and match.



a egg



b yell





c ten



d bell



e wet



f bed

2 Look, read, and circle.



The hen has an **bell** / **egg**.



I see **ten** / **six** pens.

1 Look and write the missing letters.



P	i	е

2 p.

3	e	S

4 p

5	С		r
_	_		

6 c

7	L		_
/	D		S

8 o s

2 Look, read, and write.



1	What	VOL	for	lunch, l	Mea?
1	yynu t	you	101	iuiicii, i	riege

a sandwich, please.



a _____, please.

3 Track it! Rate your progress in Unit 4.













Share the World 2

Snack Time

1 Look and write the missing letters.



c__ _k__ :



C___ __



c cr r



ch__c_l__t__ c__k__



gr__p__s

2 Read and write.

eat fun hand Jack please

- 1 After school, I want a snack. I share it with my brother _____.
- 3 In the park with the bees, two or three more cookies, _____.
- 5 Milk and cookies are a treat.What snacks do you like to ?

- 2 By the sea, on the sand, yellow corn is in my _____.
- 4 At the zoo, in the sun, I like ice cream it's

3 Look and answer for you.



What snacks do you like to eat ...

- 1 after school?
- 2 by the sea?
- 3 in the park?
- 4 at the store?

4 Share Your World! Draw and color.

My Favorite Snack