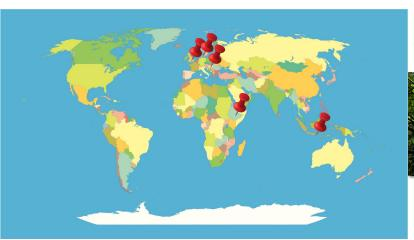




ADVANCING I FARNING

- 1. About me
- 2. Why this session?
- 3. 5 Steps to Teacher Development
- 4. Tips on finding the right resources











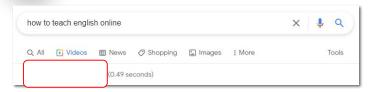


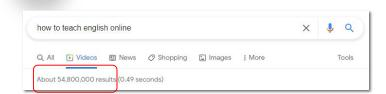





















ADVANCING **LEARNING**

There is <u>no lack</u> of teacher training resources, so...

- What area(s) do I need to work on?
- How can I develop my teaching without a prescribed structure to work through?
- How do I find the best training for me?







ADVANCING



ADVANCING **LEARNING**



The Good News...

You decide what training you take part in

The structure you use will best reflect the course of training **you need**

You decide who will provide that training









- Student testimonials/assessment
- Formalised feedback
- Your fellow teachers (formal and informal)
- Yourself (formal and informal)
- Your manager





- Include pedagogical area(s) you want to work on (less is always more!) & split it into several components
- · Write a set of specific goals (By [date], I will be able to...)
- Find around 1, 2 or 3 'slots' during your week for input and output of learning
- Note how and when you will reflect and measure your progress
- Write the plan down (spreadsheet?)



6 Steps to Teacher Development

^{ANCING} **LEARNING**



Step 4:

Input, practice, reflect,

repeat

- Go online/offline and find the resources and training you will use to learn (more on this later!)
- Add the resources/links to your plan





6 Steps to Teacher Development

ADVANCING **LEARNING**

theme

Free





macmillanenglish.com/al4

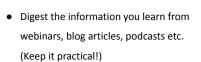




6 Steps to Teacher Development

ANCING **LEARNING**



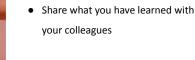


- Put your learning to practice in-class
- Reflect on the practice
- Repeat



6 Steps to Teacher Development

ADVANCING **LEARNING**

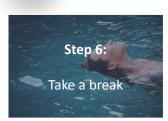


Develop a teacher training session for your colleagues/community

Reflect on the whole process







Google

• STOP!

 Then, when you're ready, return to Step 1













macmillan education

















Tips on finding the right resources

ADVANCING **LEARNING**









Tips on finding the right resources

ADVANCING **LEARNING**



#2

Tips on finding the right resources

ADVANCING **LEARNING**

#1

Find a handful of providers and stick with them









#2

Find practical training with 'takeaways'



macmillan education



iii. Op, all et up 20 is convenient.
iii. Op, all et up 20 is convenient.
iii. Op, all et up 20 is convenient.
iii. Op 20 is on 20 i



macmillar education

GLOBAL TEACHERS' FESTIVAL

Tips on finding the right resources

ADVANCING **LEARNING** GLOBAL TEACHERS' FESTIVAL

#4

#3

Tips on finding the right resources

ADVANCING **LEARNING**

#3

Consider the format of the training to save time







macmillan education



macmillan aducation



Tips on finding the right resources

ADVANCING **LEARNING**



#5

Tips on finding the right resources

ADVANCING **LEARNING**

#4

Use worksheets / lesson plans / downloadables



macmillan education







Use Macmillan Education and OneStopEnglish.com







6 Steps to Teacher Development













Finding the right resources

- #1 Find a handful of providers and stick with them
- #2 Find useable/practical training with 'takeaways'
- #3 Consider the $\underline{\text{format}}$ of the training to save time
- #4 Use worksheets/lesson plans/downloadables
- #5 Use Macmillan Education and OneStopEnglish.com





