



Alison Blair Jane Cadwallader



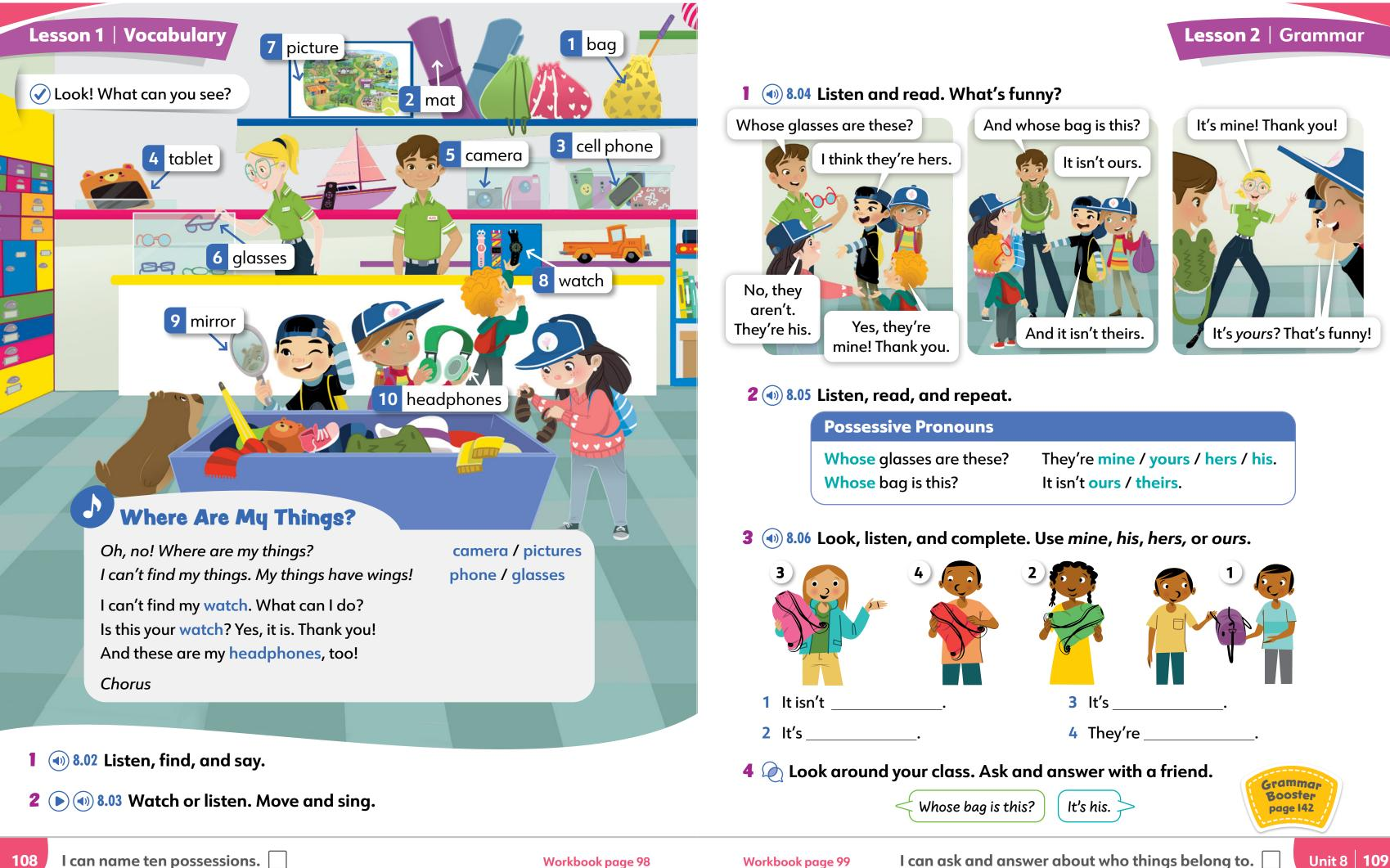
### **1** (1) 8.01 Listen and look.

- 1 What do you hear?
- 2 What do you see?
- **3** What's happening?
- **2 v** Talk about you.
  - 1 Do you like listening to music or watching videos on your phone?
  - 2 What do you listen to? What do you watch?

# Whose Is This?

8





Workbook page 99

ouns		
these?	They're <b>mine / yours / hers / his.</b> It isn't <b>ours / theirs</b> .	

### **Lesson 3** | Story Time

Phonics: -oo- and -ou-

### **Before You Read**

- Look at the pictures. What do Lily and Sam have?
- $2 \quad \textcircled{3} \quad \end{array}{3} \quad \textcircled{3} \quad \textcircled{3} \quad \textcircled{3} \quad \end{array}{3} \quad \textcircled{3} \quad \textcircled{3} \quad \textcircled{3} \quad \end{array}{3} \quad \textcircled{3} \quad \textcircled{3} \quad \textcircled{3} \quad \textcircled{3} \quad \end{array}{3} \quad \textcircled{3} \quad \textcircled{3} \quad \textcircled{3} \quad \end{array}{3} \quad \textcircled{3} \quad \textcircled{3} \quad \textcircled{3} \quad \end{array}{3} \quad \textcircled{3} \quad \textcircled{3} \quad \end{array}{3} \quad \textcircled{3} \quad \textcircled{3} \quad \end{array}{3} \quad \textcircled{3} \quad \end{array}{3} \quad \textcircled{3} \quad \end{array}{3} \quad \rule{3} \quad \end{array}{3} \quad \rule{3} \quad \rule{3$

school scooter group you

(•) 8.08 Listen and read. Where is the ball from? 3





### **Lesson 4** | Explore the Story



### **1** Read the story again. Circle *T* (True) or *F* (False).

1	Sam wants to go and play.	Т	F
2	Lily wants to keep looking for the owner.	Т	F
3	The owner of the ball is playing ping pong.	Т	F
4	The owner of the ball is a clown.	Т	F
5	The owner of the ball has a bike.	Т	F
6	It takes time to find the owner of the ball.	Т	F

### **2** Look, read, and match.

Who says it?

- 1 "Let's go and play."
- 2 "Wait! Be patient!"
- 3 "But it has a hole. Look!"

**3** Look at the pictures and circle *Sam* or *Lily*. Then complete. Who is patient?





Lily



3 Sam

Lily

, she can find the of the ball. 4 When Lily is \_

2 Sam

### 4 Read and look. Then think and write. When is it important to be patient?



- 1 I need to be patient when
- 2 I also need to be patient w
- 3 I also need to be patient w

### **5** Read, look, and circle.

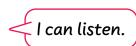
1 When I'm patient, I feel ...



**2** When I'm not patient with my friends, they feel ...



# l can sit down.



Lily



	•
vhen	 •
vhen	
, nen	



### **Lesson 5** | Vocabulary

### **1** (1) 8.09 Listen and say. (1) 8.10 Then listen and number.

door

stairs







**2** Look, read, and complete.



- 1 This house has a red \_\_\_\_\_.
- 2 It has a black \_\_\_\_\_.
- **3** It has six .
- 4 It has a \_\_\_\_\_ with flowers.
- 5 It has green \_\_\_\_\_.
- 6 It doesn't have an \_\_\_\_\_.
- **3** Tell a friend about your house or apartment.







1 ( ) ( ) 8.11 Watch or listen. Move and sing.



Whose house is this? Is it Tom's? No, it isn't. It's John's. There are two balconies And a red roof, too. The elevator goes up and down And the door is blue. It's John's house! It's his!

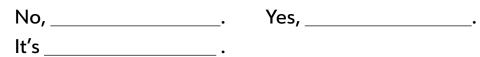
### **2** (1) 8.12 Listen, read, and repeat.

**Possessive with 's** Is it Emma's house?

### **3** Look. Then read and answer.



1 Is it Jemma's?

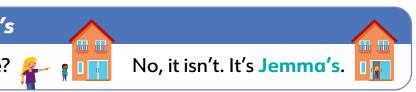





Lesson 6 | Grammar

Whose house is this? Is it Emma's? No, it isn't. It's Jemma's. There are lots of stairs And big windows, too. The yard's on the roof And it's next to a zoo. It's Jemma's house! It's hers!









Jemma

3 Is it Emma's? No

INO,	•
lt's	







### Look at the pictures in the advertisements. What can you make at the events?

### **2** (1) 8.13 Listen and read. What do you use to make new things at the craft events?



Do you enjoy art? Do you also want to help our planet? Upcycle craft events are lots of fun. You can get creative with art and make amazing new things when you reuse old things!



Saturday, June 11th at 10 o'clock

Come to our Upcycle Craft Morning and make one of these amazing **wind chimes** for your home. They are **easy** to make, and they make great music on a windy day!

Ask your mom and dad to save the old **cans** in your house. Ask your neighbors for theirs, too! Or find some old toy cars. Ask your brother for his or your sister for hers. Or you can think of something else to upcycle. All creative ideas are welcome! We love to reuse things at our events!

Come and have A FUN MORNING!

This craft event is at South Hill Academy, Round Street.



Come to our Upcycle Craft Afternoon and learn how to make this fantastic bag. You can take it to school, to the sports center, or on a picnic.

Ask an adult for one of their old T-shirts to make a big bag! Bring one of yours to make a small bag!

Sunday, July 10th at 4 o'clock

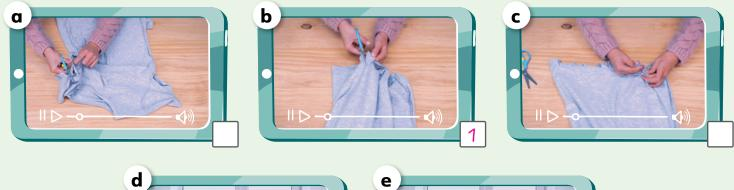
This craft event is at Summerville Library, Chestnut Street.

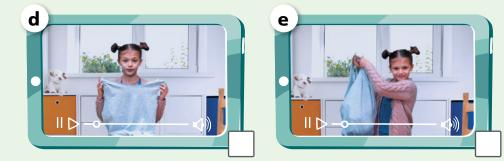
- 3 👍 Read the text again. Circle.
  - 1 You can make a bag in the **morning** / **afternoon**.
  - 2 To make a wind chime, you can use old **cans** / **pictures**.
  - **3** The bag craft activity is on **Round / Chestnut** Street.
  - 4 The wind chime craft activity is on June 11 / July 10.
  - **5** To make a big bag, bring an old T-shirt from **an adult** / **a friend**.



- > Watch the video. Listen to Andrea talk about a craft activity. Circle what she upcycles.
  - a her grandpa's T-shirt

### 5 🕟 🗸 Watch again. How does Andrea make the bag? Number the steps.





What kinds of things do people upcycle in your country? What do they make?

### Why is it good to make new things from old things?




Unit 8 117

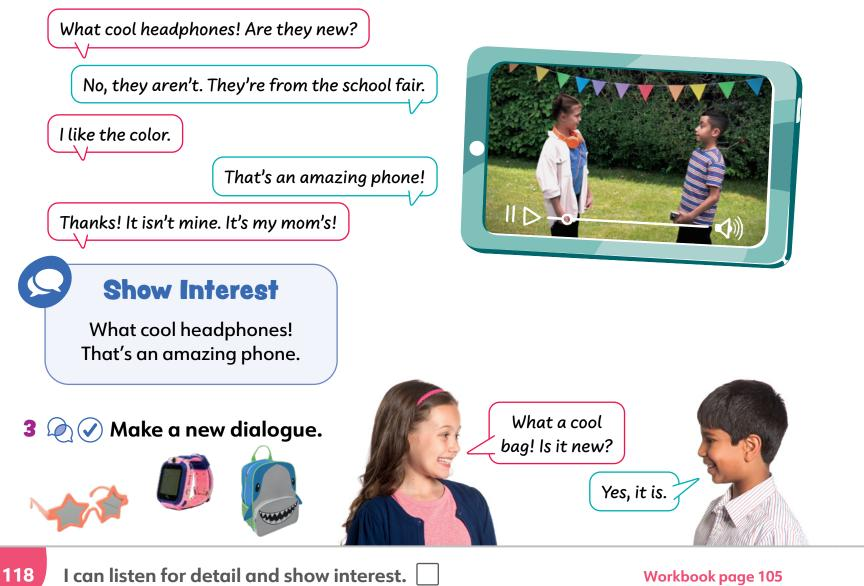
- **b** her mom's glasses
- c her friend Ana's T-shirt

### **Communication Skills**

### $\bullet$ 8.14 Listen and check ( $\checkmark$ ) the objects they are talking about. 1



**2** ( ) ( ) 8.15 Watch or listen. Then practice with a friend.



### **Communication Skills**

### 1 🔊 8.16 Read or listen. When and where is the school sale?

**Subject:** School Sale

Hello, Grace,

How are you? I'm writing about the School Sale. It's on Saturday, April 8, at 11 o'clock. It's on the playground of Green Park School. There are lots of tables with amazing things. On one table, you can buy old toys, watches, and headphones. There's a table with snacks, too. Please come!

See you on Saturday! Albert

**2** Circle the phrases that begin and end the message in Activity 1.

Workbook page 106

### Complete with your own ideas. 3

Subject:		🖌 Send	Reply	Delete
Hello, 1,				
How 2	? I'm writ	ing about our	school fair.	
lt's on 3, 4	13, at <b>5</b>	o′clock.		
It's on the playground of Gre	een Park School.			
There are lots of tables with	amazing things.			
On Mrs. Brown's table, you o There's a table with 9	•	_,7	_, and 8	·
See you on 10!				
11				
orkbook page 106	I can begin and en	d a message o	correctly.	Unit 8





## Begin and End a Message

You can begin a message with: Hello, Grace. How are you? You can end a message with: See you on Saturday!

## Project



Don't throw away all of your garbage. Use some to make an upcycle craft from something old.

### Plan

Think of something you can upcycle to make some new art.

What you want to make:

What you need to make it:

Who you need to ask:

Where you can use it:

### Show and Tell

Talk about your upcycle craft.

This is a pencil can.

## Prepare: Instructions to Make Your Upcycle Craft

# Write information for your upcycled craft. Find or draw pictures to show.

This is a <u>pencil can</u>.

You need <u>colored paper or string</u>, <u>buttons</u>, and <u>an old can</u>.

Ask an adult to help.

You can use it at <u>home</u> or <u>school</u>.

What do you know now? Review Unit 8 in your Workbook.