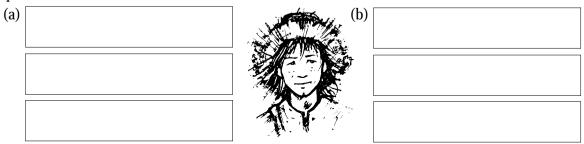
BEGINNER LEVEL

The Adventures of Huckleberry Finn by Mark Twain

A Before Reading


1 Here is Huckleberry Finn. Read about the story on the back cover of the book. (a) What do you know about him? Write three things. (b) What do you want to know? Write three questions.




2 Look at the illustration on the front cover. One of the people in the picture is Huckleberry Finn. Now look at the Contents page and at *The People in This Story* on page 8. Make two guesses. (a) Where is Huck? (b) Who is with him?

B While Reading

3 Read Chapter 1. Write in this chart:



4 Here is a map showing the Mississippi River. Where does Huck go? Write chapter numbers on the map. The length of his journey in days and nights will help you.



This page has been downloaded from www.macmillanenglish.com. It is photocopiable, but all copies must be complete pages. © Macmillan Publishers Limited 2013. 5 What do you learn about slaves in North America in the 1840s? Write notes while reading.

	C After Reading Write a review of this story. Write in this chart.				
6					
	Title of the story				
	Descriptions of two people in the story.			story.	
		First person's name		Second person's name	
	Male or female?				
	Age? (you can guess)				
	Job?				
	Do you like/dislike this character?				
	Where does the s	Where does the story happen?		Tell the story. Use no more than 75 words.	
	Describe the best part of the story. Your recommendation. Did you enjoy the story?		Did you have to find the meaning of any new words? Write a short list.		
			Who will you recommend this story to?		

This page has been downloaded from www.macmillanenglish.com. It is photocopiable, but all copies must be complete pages. © Macmillan Publishers Limited 2013.