

24 Unit 2

9781035142040_SWF_SB1.indb 24 2025-01-09 5:06 PM



Vocabulary

Lesson 1

1

Talk about the picture.

What shape is it?

It's a heart.

Listen, point, and say.
Then quiz a friend.

Listen, complete, and chant.

My m $_$ m and d $_$ d,

My broth___r and s___ster,

My gr___ndma and grandp___, too.

All my family,

All my fri__nds,

I love you!

Listen again.
Show hearts
when you hear
people in
your family.



Workbook page 18

I can name family members.



) Unit 2



(1) See Listen to Nancy and Alex. Then read and say.

Nancy: Who's this?

Alex: This is my grandma.



- Go to pages 24 and 25. Then listen to Nancy and point.
 - 3 Draw a person in your family. Then complete the sentences.



Who this?

is



Unit 2 For extra Grammar Practice go to page 130.

4 Watch the video again and number.









- 5 Read, match, and say.
 - 1 Who
 - 2 This is
 - 3 Who's
 - 4 This

- a this?
- **b** is my brother.
- c is this?
- d my sister.





This is my sister.

6 Speaking Sharebook page 13

Workbook page 19

I can ask and answer about family members. (



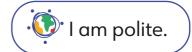
Unit 2

Story

Happy Birthday, Alex!

Look and circle.

He's six. / He's seven. How old is Alex?







Read and listen. Then act.










Unit 2







\bigcirc Watch and check (\checkmark) the answer.





You're welcome!



Workbook page 20

I can be polite.




) Unit 2

Vocabulary





Listen, point, and say. Then quiz a friend.







🖢 Listen and point. Then sing.



How Many Toys?

Look at the birthday gifts! Kites, dolls, and a robot, too. Balls and a bike! They're great! Cars and trucks! Thank you!

How many kites? 1, 2, 3! Three kites! Yes! OK! What color are they? They're yellow. Hooray!





🙎 Draw and say.

What is it?

It's a blue robot.



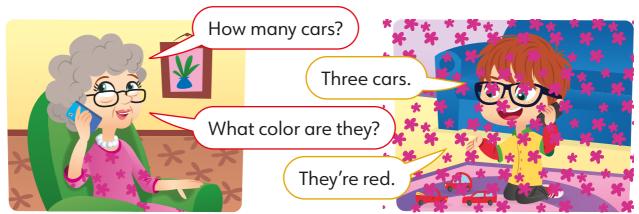
Unit 2 I can name toys.

Workbook page 21





🧟 Listen, read, and say.





How many cars? What color **are they?** They're red. one car / two cars

Three cars. They're = They are



Look at Activity 2 on page 30. Then listen and circle.

- **1** a nine robots
- **b** four trucks
- **c** five trucks

- 2 a one kite
- **b** one bike
- **c** one car

- 3 a two dolls
- **b** six balls
- c three dolls

3 Look and complete.

1 How many robots? _______

2 What color are they? ______.

- _____? Six balls.

They're green.



Speaking Sharebook pages 15 and 16

Workbook page 22

I can ask and answer about toys. () Unit 2







- 1 Sook at the pictures. Tell a friend the birthday activities you know.
- Listen and read. What do you say to be polite?

Birthdays around the World

- 1 Birthday **parties** have a lot of fun things. You have **candles** on the birthday **cake** and balloons. You have **soft drinks**, sandwiches, and **gifts** in **wrapping paper**, too.
- 2 Some countries do different things at parties. In Australia, children have **bread** with a lot of **sprinkles**. In Brazil, people give a slice of cake to their favorite person. In Mexico, they have **piñatas**.
- 3 In English, say "Happy birthday" to be polite. In Portuguese, like in Brazil, say "Parabéns." And in Spanish, like in Mexico, say "Feliz cumpleaños."
- 4 What do you do on your birthday?









3

Think, answer, and share. What do you do at parties?

Unit 2 I can be polite at parties in other countries.



Workbook page 23

1 Read the text again. Then match.

- 1 You put them on a birthday cake.
- 2 You put a gift in it.
- **3** They are popular at birthday parties in Australia.
- 4 It's polite to say it at a birthday party.

- **a** sprinkles
- **b** Happy birthday!
- **c** candles
- **d** wrapping paper

2 Project Plan a birthday party.

- 1 Think about the things you want to have for the birthday party.
- **2** Draw or cut and paste pictures of the things for the party.
- **3** Write "Happy Birthday!"



Present your birthday plan to the class.



Look at the cake. Happy birthday!

Now share it!

How do children in other countries celebrate their birthdays? Share with your friends!



Workbook page 24

I can plan a birthday party.



Unit 2

1 Look at the pictures. Then write the missing letters.



- Listen and repeat.
 - 1 fish

4 desk

- 2 dad
- **5** elephant

- **3** egg
- 6 friends

Listen and repeat.





is on the



2 The



and I are



3 My



eats an



Unit 2 I can read, write, and say the letters *Dd*, *Ee*, and *Ff*.



Workbook page 25



Progress Tracker



Play *Race to Win!* Use the language in Unit 2.















What color ...?

Name it.

This is my ...

How many ...?

Spell it.



Lose a turn!







Spell it.

Name it.

How many ...?

Name it.

- 1 Flip a coin. Move one or two spaces.
- **2** Look, read, and answer.
- 3 Don't know? Lose a turn.
- **4** Finish first to win!



move one space



move two spaces







Name three toys.

What color ...?

Me Complete about yourself.

- 1 The activity I like is _
- 2 The most difficult activity is



Workbook page 26

I can use the language in Unit 2.



Unit 2

Review

Who's ...? / This is ...

Who's / Who is this? This is my grandma.

How many? / What color?	
How many cars?	Two cars.
What color are they?	They're / They are green.

1 Look and write.









1

2

3

4 ____

2 Circle the odd one out.

- 1 grandma robot dad
- **3** friend doll car
- **2** ball brother kite
 - 4 mom grandpa truck

3 Read and look at the pictures. Then circle True or False.

1 How many cars? Two cars.



True / False

2 This is my grandma.



True / False

3 What color are the kites? They're orange.



True / False

4 Who is this? It's my mom.



True / False

More review with... Kahoot!

36 Unit 2 Workbook page 27

Exam Practice

Starters A1 Reading and Writing

1 Look and read. Put a tick (\checkmark) or a (\times) in the box. There are two examples.



This is my mom.



This is my brother.





This is my sister.



This is my dad.

3



This is a ball.

4

This is a bike.





This is a truck.

Our Shared World



- 1 Property Discuss. Do you know a tradition from another country?
- Read and listen to the comic. Which tradition is the most interesting to you?



A Festival Far Away







38 Unit 2 Workbook page 28





Glossary

tent: a small house for camping

tweed: people make clothes with this colorful material

3 Circle the correct words.

- 1 The Outer Hebrides are in **Spain / Scotland**.
- 2 Emily says / doesn't say "I'm sorry" to the woman.
- 3 Emily's mom and grandma are / are not in the tent.
- 4 Women sing / don't sing at the same time.

What traditional activities do you do with your family in your country?



Workbook page 29

I can talk about different family traditions. (



Unit 2