
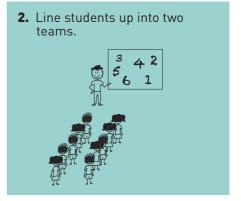





## **Number Race**





3. Say a number.

6 3 4 2 6 1



- Ask students to count, replacing the number with a clap 1, 2, 3, 4, 5, clap, 7, 8...
- Replace numbers with letters, pictures or words
- Allocate points to teams








## **Culture Grid**

1. Make a grid on the board.

**2.** Write countries along the top and categories down the side.



**3.** Put students into groups to complete.



**4.** Collate results as a class, discuss differences.



- Encourage students to use the internet or English library books.
- Ask students to provide country names and categories.







### Sentence Clues



2. Elicit animal features and numbers.

It has got...

three fars horns five

3. Students think of an animal and write three sentences.

Bear

It has got four paws It has got two eyes It has got one tail

4. Students read their sentences and the class guesses the animal.

It has got four paws

Dog?

- Complete as a mingling activity students walk around the classroom talking
- For lower levels provide sentences with key words missing
- Higher levels to order their sentences from the most difficult to the easiest







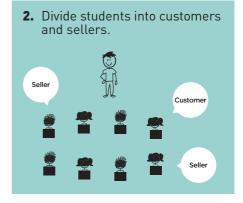
# **Market Day**

1. Drill language for an exchange in a shop: 'How much... 'Can I have...'

Can I have?

How much?

Can I have?



3. Set up the classroom like a market.

MARKET



- · Students can make their own money
- Students can draw pictures of items to sell or bring in realia








### **Word Puzzles**


**1.** Put word cards with small numbers around the classroom.




2. Put students into pairs.

where is the the teacher

3. Distribute worksheets.



**4.** Students complete the sheet by walking around the classroom.



- Students answer the questions as a speaking or writing activity
- Can also be used for sentence formation and grammar structures





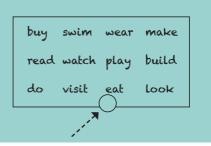


# Verb Play

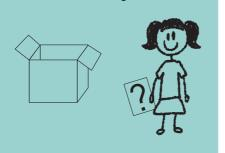
**1.** Divide the board into sections. Write a verb in each section.




**2.** Students throw a ball into one of the sections.



**3.** Another student picks +, - or ? from a box or bag.



**4.** In groups they form a statement or a question.



- Add another stage for tense (past, present, past perfect, etc.)
- Award points for correct grammar
- Make a note of all combinations and 'reassign' for homework







### The Direction Game



2. Drill left, right and straight on with arm actions

3. Say the words to the students.

4. Students step to the left, to the right or forward.

#### **Teacher Tips**

- Walk students around the school prompting them to say 'left', 'right' and 'straight on'.
- Draw a map on the board. Elicit names of places from students, label the map and ask students to give simple directions from one place to another.



I can give directions. Can you?





# **Story Creation**

1. Write a ten sentence story with nouns missing, and give to each student.

Fred had a small\_\_\_\_\_\_

Everyday he walked to the\_\_\_\_\_

**2.** Each student completes a line and then folds the paper.



**3.** Each student passes their sheet to the next student who completes the next line and folds again.



**4.** After 10 turns, each student can unfold their story and read it to the class.

Fred had a small potato

Everyday he walked to the forest


- Students can illustrate the story to show comprehension
- Students can make the stories into fun comic strips







## **Food Fun**




2. Students take turns to write them on the board.

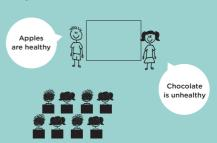
Apples Chocolate

Cheese Fish

**3.** In pairs, students divide the words into healthy and unhealthy categories.



**4.** Students create a poster and present it to the class.



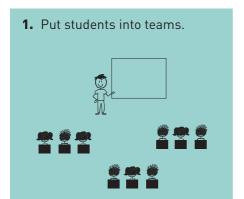
- Students can research food and ingredients and create a quiz
- Students can keep a food diary and present it to their class
- Students can research the benefits of some healthy foods







# **Team Matching**



2. Give each team a different envelope of picture and word cards.

**3.** Students match the words and pictures.



4. Students then pass their envelope to another team.


- Give students a time limit and award points
- Try using cut up sentences






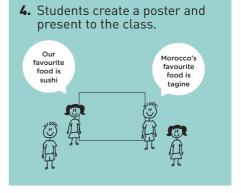


## **Culture Comparison**





3. In groups students choose a country and compare with their own.



#### **Teacher Tips**

 Encourage students to use the internet or English library books ask students to provide country names and categories

