Learning Market Market

Workbook




Elaine Boyd Araminta Crace



The Natural World

Lesson 1 | Vocabulary



2 Match the words to the definitions.

1 stream

2 sand dune

3 coral reef

- **a** open areas covered with grass
- **b** a hard habitat that grows in the ocean

e an area with trees where it rains a lot

- c a deep cut in the rocks, often with a river at the bottom
- 4 rainforest d a hill of sand
- 5 grasslands
- 6 canyon

f a very small, gentle river

3 Which places do you prefer? Write and say why.

1 rainforest / desert

I prefer the rainforest because the desert is very dry.

- 2 ocean / volcano
- 3 coral reef / valley

4 canyon / sand dunes

5 grasslands / stream



Read and choose.



2 Read and complete the text with the correct form of the verbs.

	Monday, June 6th
	I had a terrible day today. I went to the beach with my family in the morning.
	I1(walk) on the sand dunes when I cut my foot on a piece of coral.
	Later, I was reading on the beach and my mom and dad 2 (surf) in the $\int f^{max}$
	ocean when I felt something move next to me. Suddenly, I 3(feel) an insect
	bite me! My leg was very red! My mom and dad 4(not pay) attention, so I ran
\frown	into the ocean. I 5 (swim) towards my dad when I noticed the bite felt better.
	The bite wasn't hurting when we 6 (leave), but I was glad to go home!

3 Complete the sentences with the correct form of the verbs. Use the prompts.

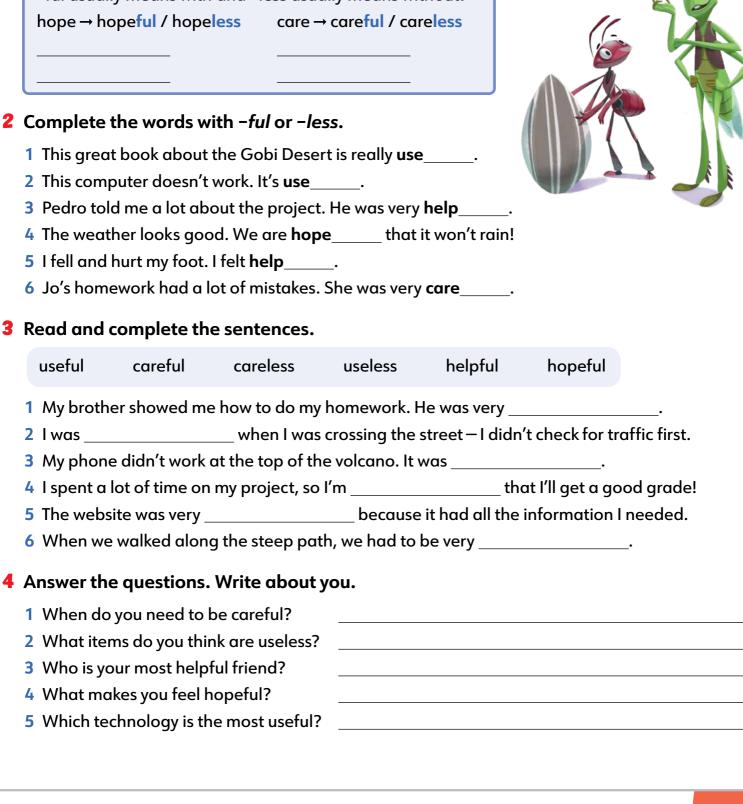
see / small monkey see / snake	camera / break hear / a loud noise	fall / on the path find / a coral reef	
	(walk) by the side of the stream _ _ (try) to take a photograph		•
3 I	_ (run) very quickly		
4 They	(eat) lunch in the park		·
5 They	(not / pay) attention		·
6 She	(swim) in the ocean		•

I can write about interrupted actions in the past. 🗌

I can use adjectives ending in *-ful* and *-less*.

Adjectives with -ful and -less

Read the Word Work box. Then find and write the words with -ful or -less from Student's Book pages 12–13.





Lesson 3 | Word Work

Word Work: Adjectives ending in -ful or -less

We can make new words by adding -ful or -less. -ful usually means with and -less usually means without.

3 Read and complete the sentences.

The Ants and the Grasshopper

Remember the story. Number the events in order.

- **a** The grasshopper asked the ant what it was doing.
- **b** The ants continued to spend their summer taking food to their nest.
- c The grasshopper decided to change his behavior.
- d The grasshopper was enjoying a meal when he saw some ants.
- e Winter arrived and the grasshopper had no food.
- f The ants took care of the grasshopper.
- g The grasshopper told the ant why he didn't agree with him.



2 Read the fable on Student's Book pages 12–13 again. Write answers to the questions.


- 1 What was the grasshopper doing at the start of the story?
- 2 Why did one of the ants drop the seed he was carrying?
- **3** Why were the ants spending all their time collecting food?
- 4 Why was the grasshopper sleeping in the snow?
- **3 CRITICAL THINKING** Answer the questions.
 - 1 Why do you think the ants helped the grasshopper?
 - 2 What lesson do you think the grasshopper learned?
- **4** Who are you more like, the ants or the grasshopper? Explain why.

I'm more like the	

Lesson 5 | Vocabulary & Listening

1 Label the picture of the natural features. Use the words below.

flat grassy muddy rocky sandy steep



2 Look at the pictures. Read and make notes.

- 1 What do you think the children are doing in each picture?
- 2 Do you think they're having a good time? Why / Why not?
- 3 Are the children different or the same in each picture?
- 4 What adjectives can you use to describe the natural features

in picture a?_____

- in picture b?_____
- **3** (1) 1.01 (EXAM PRACTICE) Listen and look at the pictures in Activity 2. What did they do on their vacation? Choose the correct picture.



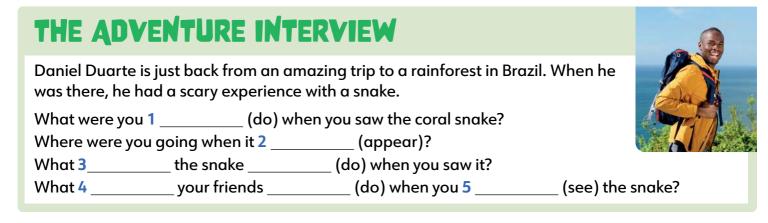


Lesson 6 | Grammar


Unscramble and write the questions.



- 1 What / doing / when / you saw the clouds / you /were
 ?
 2 going / Where / the storm started / when / you / were
 ?
 3 was / doing / What / when / your family / they saw the storm
 ?
 4 when / Where / your sister / was / the tree fell / going
 ?
 5 your dad / What / he escaped / doing / when / was
 ?
- **2** Complete the interview with the correct form of the verbs.



3 Write questions using the past simple and the past progressive.



She was talking on her phone.

12

1 Remember the text. Check (✓) the kind of information you think you would find in the humpback whale hyperlink.

- 1 what humpback whales eat
- **2** the size of humpback whales
- **3** a list of cities near the ocean

2 Read the text on Student's Book page 18 again. Match the facts to the photos.

Which animal ...

- 1 travels further than any other mammal?
- 2 spends half a year in each place?
- 3 moves from the tropical ocean to the north?
- 4 has their babies on the coast?
- **5** usually lives in the forest?
- 6 doesn't like cold weather?

3 () Watch the video again. Circle the correct answer.

- 1 Red crabs migrate **on land / in the ocean**.
- 2 Each female crab gives birth to 10,000 / 100,000 babies.
- 3 Adult crabs leave their babies as soon as they are born / after 3-4 weeks.
- 4 The babies return to land after 3-4 weeks / 9 days.
- 5 The whole trip takes about 9 days / 19 days.

4 Write an email to a friend. Share some ways to help animals that live in your local area.

$\bigtriangledown f \boxtimes f \boxtimes f$	×
То:	
From:	
	- 1



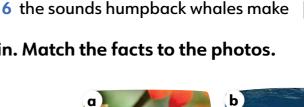
C

4 facts about other kinds of whales

5 how long humpback whales live







Lesson 7 | Read the World

Lesson 8 | Speaking

Communication Skills

Read and choose.

- 1 Did I tell you **about / of** the time I went deer watching?
- 2 I went to / in Vermont on vacation with my family.
- 3 You 'll never / 're going to guess what happened!
- 4 We were waiting **what / when** two deer arrived.
- **5** Suddenly / Just one of them ran towards us.
- 6 Eventually / Lastly a helicopter rescued us!

2 (1) 1.02 (PRONUNCIATION) Listen and repeat.

- 1 No!
- 2 The hospital? What happened?
- 3 What did you do?
- 4 Broke his leg?

3 Read, think, and write notes for a story about an exciting event.

- 1 Where were you at the beginning of the story? Who was with you?
- 2 What were you doing when the event in the story started?
- 3 What happened in the middle of the story?
- 4 What happened at the end of the story?
- 5 What was the result of what happened in the story?

4 Complete the notes for the story you're going to tell. Look at your answers in Activity **3**.

Did I tell you about the time		
		You'll never guess what happened!
l was	when	
After a while/Suddenly,		
Eventually,		

5 Look at the checklist and check (\checkmark).

Decide:

- what information to include.
- on the order of events.

Be ready to:

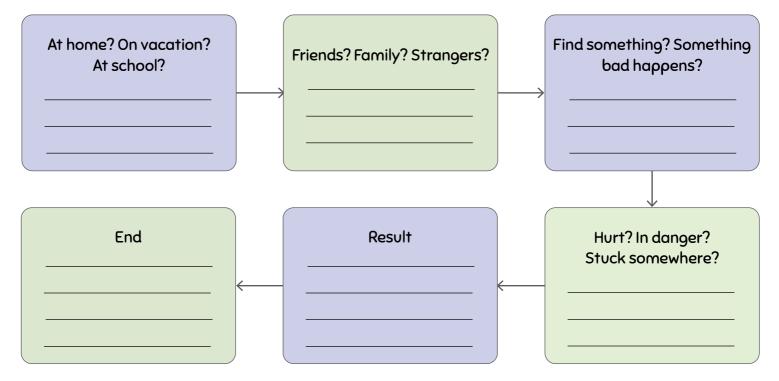
- give background information.
- show interest.





Plan

1 Think about a story with a strong ending. Complete the flowchart.



2 Look at your ideas Activity 1. Write notes for your story.

Beginning Where and when does the story take place?
Who are the characters? What are they doing?
Middle
What is the problem?
What happens next?
End
How do the characters solve the problem?
What lesson do they learn?

Write

3 Now write a draft of your story in your notebook. Use your notes from Activity 2.