
C Language Hub







- O- talk about countries and nationalities
- ask and answer questions about a place
- talk about everyday items
- O- greet people and make introductions
- fill in a form with personal details

- 1 Where are you from?
- 2 Look at the picture. Which country is this?
- **3** What's your favourite city?

ARRIVALS 3



G present simple be: positive and negative



LISTENING

A LISTEN FOR GIST Look at the picture and listen. Are the two women friends?

B LISTEN FOR DETAIL Choose the correct options to complete the boarding pass. Then listen again and check.

 C LISTEN FOR KEY WORDS Listen again. Choose the correct words to complete the sentences.

	Canadian	Mexico	Mexico City	names	
1	Helen lik	es Spanis	sh		
2	Veronica is from				
3	Helen is				
4	Helen's d	ompany	is in		

D SPEAK Work in pairs. Introduce yourself to your partner.

A: Hi. I'm Anton.

B: Nice to meet you, Anton. I'm Katie.

VOCABULARY

Countries and nationalities

A Work in pairs. Look at the flight map. Match the numbers on the screen (1–4) with the countries in the box.

Brazil	Canada	Mexico	the USA

B Go to the Vocabulary Hub on page 146.

BOARDING PASS

SEAT 315A/50A

DEPARTS 9.45 am





PRONUNCIATION

Syllable stress

A syllable is a word or a part of a word that has only one vowel sound. Listen and repeat the words.

One syllable words	Two-syllable words	Three-syllable words	Four-syllable words
France French	Japan China	Canada Mexico	Canadian
	Chinese	Mexican Tapanese	

B Add the words in the box to the table in Exercise A. Then listen, check and repeat.



C <u>Underline</u> the stressed syllables in the table in Exercise A. Use the information box to help you.

	Syllable	e stress			
In words with multiple syllables, one syllable is stressed					
more than others.					
lapan	• China	• • Indian			

GRAMMAR

Present simple be: positive and negative

(a) A Listen to the conversation between Helen and Veronica again. Complete the conversation with 'm, 's or 'm not.

> **Helen:** Excuse me, is this row 15? Veronica: Yes. I'm in seat 15A. My seat is 15B. Hi, I¹ Veronica: Nice to meet you. I'm Veronica Martinez. That ² a nice name. I like Spanish Helen: names.

Veronica: Thanks, but I³ Spanish. I'm Mexican. I'm from Mexico. Where are you from?

Canadian, but I live in Mexico.

My company's office is in Mexico City. Pilot: Good morning, ladies and gentlemen. This is the 9.45

flight to Mexico City ...

B WORK IT OUT Choose the correct options to complete the rules. Use the conversation in Exercise A to help you.

Present simple be

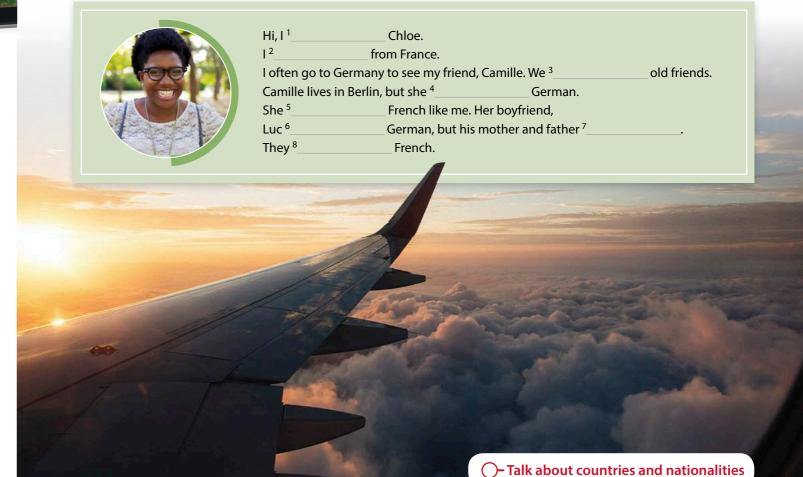
Helen:

- 1 We use 'm, 's and 're to make **positive** / **negative** sentences with be.
- 2 We use 'm not, isn't and aren't to make positive / negative sentences with be.
- C Go to the Grammar Hub on page 122.
- D Listen to Chloe introducing herself. Complete the introduction with the correct forms of be.

- **E** Write three sentences about nationality two true, and one false.
 - I'm Japanese. I'm not Chinese. My mother is Tapanese.
- **F SPEAK** Work in pairs. Read your sentences from Exercise E. Guess which sentence is false.
- A: I'm Japanese. I'm not Chinese. My mother is Tapanese.
- B: You're Japanese. That's true. But your mother isn't Japanese. She's French!

SPEAKING

- A THINK Imagine you are on an aeroplane. Choose the country you are from.
- **B** PLAN You are going to introduce yourself to another passenger. Look at the model conversation and make notes on what you are going to say.
- A: Hello, is this seat 14B?
- B: Yes, it is. I'm in seat 14A. Hi, I'm Frederic by
- A: Nice to meet you, Frederic. I'm Sonia. I'm
- B: Nice to meet you, too, Sonia! I live in Italy, too. But I'm French. My wife is Italian.
- A: Oh, great! I'm Italian, but my family isn't. They're Spanish.
- **C SPEAK** Work in pairs. Practise your conversation.





READING

A Work with a partner. Look at the picture in the text message below. Where is it?



Hi Lee. I don't know. Where are you?

I'm 6028 miles from home – that's 13 hours by plane.



I'm in Japan! It's amazing 🙂. The picture is from my hotel window. There are thousands of people everywhere. It's always busy.

> Wow! Where are you in Japan? Is the food good? Is it hot there? Tell me more!!!

I'm in Tokyo. Yes, the food is really good. There are hundreds of great restaurants 😉 Is it hot here? 😊 It's very HOT **\]**. It's 30 degrees every day 🔼. How are you? Is work busy?

is on holiday 🙁. Except me!

- **B** READ FOR GIST Read the messages between Carlos and Lee. Where is Lee?
- **C READ FOR DETAIL** Read again. Are the sentences true (T) or false (F)? Correct the false sentences.

1	Japan is far from where Carlos and Lee live.	T/F
2	The picture is from Carlos's work.	T/F
3	It isn't hot where Lee is.	T/F
4	Lee likes Japanese food.	T/F
5	Carlos is very busy at work.	T/F

VOCABULARY

Big numbers

A Match numbers (1–5) with the words (a–e).

	1	100	а	one million
	2	1000	b	ten thousand
	3	10,000	c	one hundred thousand
	4	100,000	d	one thousand
	5	1,000,000	e	one hundred
В	Lis	sten and write the numbers	yοι	ı hear.
	1			

- **C** SPEAK Work in pairs. How far is Lee from home?
- **D SPEAK** Work in pairs. Student A say how far a city is from Paris. Student B – name the city. Then swap.

Paris → New York	3625 miles
Paris → Melbourne	10,427 miles
Paris → Seoul	5568 miles
Paris → Milan	529 miles
Paris → Cape Town	7965 miles

A: This city is 5568 miles from Paris. B: It's Seoul. This city is ...

PRONUNCIATION

Similar numbers

1.6 Which number does Lee say?	d Lee.
1.6 Which number does Lee say?	

a thirteen (13) **b** thirty (30)

■ (1) B	Listen and repeat. <u>Underline</u> the stressed syllables in the
1.7	numbers in Exercise A.

ש עוין	LIS	ten	and tick	()	the number	yc	iu near.		
.8	a	17		70		e	16	60	
	b	19		90		f	14	40	
	c	15		50		g	18	80	
	d	12		20		h	13	30	

D Listen again and repeat the numbers.

GRAMMAR

Present simple be: questions

A WORK IT OUT Look at the text conversation between Lee and Carlos again. Complete the table with words from the text.

<i>Wh-</i> questions	Yes/No questions
A: Where ¹ you? B: ² in Tokyo.	A: 5 the food good? B: Yes, the food 6 really good.
A: How ³ you? B: 1 ⁴ fine.	A: ⁷ it hot there? B: It ⁸ very hot.

B Look at the table in Exercise A and complete the rules.

Present simple *be*: questions

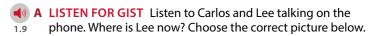
- 1 We put question words before / after be.
- 2 We put the subject before / after be.
- **3** When we answer *yes/no* questions, we put the subject **before** / **after** be.
- C Go to the Grammar Hub on page 122.
- **D PRACTISE** Match the questions (1–5) with the answers (a-e).
- 1 Where are you?
- 2 How far is Mumbai from there?
- 3 Is your city big?
- 4 Are you Egyptian?
- 5 What's your flight number?

a It's 10 hours by plane.

- **b** It's J230.
- c No, I'm not.
- **d** Yes, it is.
- e I'm at the hotel.

- **E SPEAK** Work in pairs. Write questions, adding the correct form of be. Take turns to ask and answer questions.
- 1 Where / from? 2 food good / your country? _
- **3** your hometown / big? 4 your hometown / hot or cold?
- 5 How far / your home / from here?

LISTENING



B LISTEN FOR DETAIL Listen again. Number Carlos' questions in the order you hear them (1–6).

Are you still in Tokyo?	What's your next
Is the food good?	destination?
What's it like there?	Where are you in China
	1 Where are you?

C Work in pairs. Answer the questions in Exercise B for Lee.

SPEAKING

- **A PREPARE** Choose a place. It could be your home or another place that you know. Imagine you are in that place. What is it like? Think about:
 - far from here?
- hot/cold at the moment?
- busy/quiet?
- what kind of food?
- **B** PLAN Use the prompts in Exercise A to make questions to ask your partner about the place he/she is in.
- **C SPEAK** Work in pairs. Take turns to ask and answer questions about your places. Guess where the place is.



What's in your hand luggage?



Three travel experts talk about the things in their hand luggage when they go on a plane.

Bruce I don't carry a lot of luggage when I go on a plane. My bag is very small. I have a bottle of water and tissues. That's it. I usually sleep when I'm on a plane.

I never use a suitcase. I put everything in my hand luggage, so there's no need to wait at baggage reclaim. My hand luggage is very heavy, but that's OK. I have two watches. I wear one and I put one in my bag, so I always know what time it is at home. I travel to lots of countries. I just want to get off the plane and leave the airport as soon as I can.

I always have a laptop and my phone in my hand luggage when I go on a plane. I usually have an umbrella and my keys. Flying is a good time to do my work. I can relax at home.



VOCABULARY

Everyday items

A Work in pairs. Look at the picture. Match the items in the picture (1-12) with the words in the box.

a bottle of water		a credit card	
headphones		keys	a laptop
a magazine		_ a mobile phone	
a bag	tissue	S	an umbrella
	a wallet	a w	vatch

B SPEAK Work in pairs. Tell your partner what is in your bag.

A: What's in your bag? B: My keys, a bottle of water and an umbrella.

READING

- A READ FOR GIST Read What's in your hand *luggage?* What is the text about? Things people ...
- a take to work.
- **b** take to a party.
- c take on a plane.

Reading for gist

When you read a text for the first time, it is important to get a general idea of what it is about. To help you, think about

- the title of the text and the pictures
- the general topic
- key words

B READ FOR DETAIL Read the text again. Are these sentences true (T) or false (F)? Correct the false sentences.

1	Bruce's bag is very big.	T/F
2	Bruce takes a bottle of water and tissues on the plane.	T/F
3	Wei never uses a suitcase.	T/F
4	Wei always has his watch and a wallet in his bag.	T/F
5	Elif usually has an umbrella and her keys in her hand	
	luggage.	T/F
6	Elif likes to relax on the plane.	T/F

GRAMMAR

a/an and plural nouns

- A WORK IT OUT Look at the bold sentences in What's in your hand luggage? Underline the nouns in each sentence.
- **B** Look at the nouns you highlighted in Exercise A and complete the rules.

a/an and plural nouns

- 1 We use a/an with plural / singular nouns.
- 2 We use a with singular nouns that begin with a consonant sound/
- 3 We use an with singular nouns that begin with a consonant sound / vowel sound.
- 4 We add -s / -es to most nouns to make a plural.
- 5 We add -s / -es to nouns that end in -s or -ch to make a plural.
- 6 For nouns that end in consonant + -y, we cut the -y and add -es/-ies.
- C Go to the Grammar Hub on page 122.
- **D** SPEAK Work in pairs. Point to items in the picture in Vocabulary Exercise A. Your partner says what it is.

LISTENING

A SPEAK Work in pairs. Which of these items can you take in your hand luggage?



B LISTEN FOR GIST Listen to two conversations at airport security. Which items from Exercise A does:

- 1 the woman have in her bag?
- 2 the man have in his bag?

 C LISTEN FOR KEY WORDS Listen again. Complete the sentences with the correct words.

1 A: Excuse me, madam. Is this your **B:** Yes, it is. 2 A: OK. You can go. Oh, wait! Are these your **B:** Oh, yes, they are! Thank you so much! **3 A:** Excuse me, sir. Is that your **B:** Yes, it is.

B: No, they aren't. I think they belong to that family over there.

PRONUNCIATION

4 A: Are those your __

Vowel sounds: II / a / iI / a v

A Listen carefully and notice the vowel sounds. Then listen again and repeat.

> /I/ this, kiss, sit /iː/ these, key, tree /æ/ that, hat, cat /əʊ/ those, toes, nose

B SPEAK Work in pairs. Practise the conversations in Listening Exercise C.

GRAMMAR

this, that, these, those

A WORK IT OUT Look at the pictures. Match the situations (1–4) from Listening Exercise C with the pictures (a–d).



B Choose the correct words to complete the rules.

this, that, these, those

- 1 We use *this / that* to talk about a singular noun that's near.
- 2 We use *this / that* to talk about a singular noun that isn't near.
- 3 We use these / those to talk about a plural noun that is near.
- 4 We use *these / those* to talk about a plural noun that isn't
- C Go to the Grammar Hub on page 122.

SPEAKING HUB _____

A Work in pairs. Imagine you are going on holiday. Draw six everyday items to take with you.

- **B** PLAN Work alone. Choose three of the items in Exercise A to take in your hand luggage.
- C DISCUSS Imagine you are at airport security. Try to find out what is in your partner's hand luggage. Follow these steps:

Student A – Point to a picture in Exercise A and ask a question with *Is this / Are these your ...?*

Student B – Answer Student A's question.

Student A – Keep asking questions until you know which three items are in your partner's bag.

— Talk about everyday items

1.4 Good morning —

(F) greet people and make introductions (P) word stress

COMPREHENSION


- A Watch the video. Complete the information about each person in the photo captions below.
- **B** Write a question about each person in Exercise A.
- 1 How old is Sam?
- 2 Where is Gaby from?
- 3 Is Milly married?
- **C SPEAK** Work in pairs. Close your books and ask each other your question from Exercise B.

A: How old is Sam?

B: He's 34.







FUNCTIONAL LANGUAGE

Greeting people and making introductions

A Complete the phrases with the words in the box.

bad fine Hi meet morning	See too you			
Say hello	Greet people + reply			
Hello.	How are you?			
1 <u> </u>	Not too ³			
Hey!	I'm ⁴ , thanks.			
Good ²	Very well, thanks.			
Good afternoon.				
Good evening.				
Introduce people + reply	Say goodbye			
This is	Bye.			
This is my friend	See ⁷			
It's nice to 5 you.	See you soon.			
It's nice to ³ you.	see you soon.			
Nice to meet you, 6	8 you later.			

▶ Watch the first part of the video again. Check your answers to









SAM





ZAC



GABY

MILLY

NEENA

USEFUL PHRASES

- A Match the useful phrases (1–3) with the replies (a–c).
- 1 What would you like?
- a Thanks.
- 2 That's £2, please.
- **b** Can I have a croissant to go, please?
- 3 Take a seat.
- c Here you go.
- B 00:24-01:14 Watch part of the video again and check your answers to Exercise A.

PRONUNCIATION

Word stress

A • 00:24-01:14 Watch part of the video again and read the conversation. Notice that the underlined words are stressed.

Neena: Good morning. How are you Sam?

Not too bad. How are you?

Neena: I'm fine, thanks. This is my friend, Milly.

Hi Milly. Nice to meet you. Milly: Nice to meet you, too.

B • 00:24–01:14 Watch again and repeat the conversation. Copy the word stress.

SPEAKING

- **A PREPARE** Walk around the class. Introduce yourself to your classmates.
 - A: Hello, I'm Andreas. It's nice to meet you. B: It's nice to meet you, too.
- **B DISCUSS** Work in pairs. Walk around the class. Greet the people you know and introduce your partner.

A: Hello, I'm Andreas. It's nice to meet you.

B: It's nice to meet you, too.

A: This is Nadia.

C PLAN You're going to record a 'selfie' presentation. Make notes about what you want to say. Then record it.

Hi! My name's ... I'm ... My friends call me ... I'm from ... I'm single/married ... I'm a ...

D PRESENT Work in groups. Compare your presentations.



ARRIVALS ARRIVALS

VOCABULARY

A Complete the table with the correct countries and nationalities.

Country	Nationality
Brazil	1
2	Chinese
3	Egyptian
India	4
Japan	5
6	Portuguese
Sweden	7
The UK	8

B Correct the mistakes in each sentence.

- 1 Tokyo is the capital of Japanese.
- 2 IKEA is a Sweden company.
- 3 My father's from Hanoi in Vietnamese.
- 4 I'm from New York, in USA.

1 one million

5 I love Switzerland chocolate!

C Match the words (1–8) with the numbers (a–h).

OHE ITHIIIOH	a	300,000
five hundred and ten	b	510
fifty-five thousand	c	5002
one thousand two hundred	d	1,000,000
five hundred thousand	e	1200
one hundred thousand	f	55,000
five thousand and two	g	250
two hundred and fifty	h	100,000
	five hundred and ten fifty-five thousand one thousand two hundred five hundred thousand one hundred thousand five thousand and two	five hundred and ten b fifty-five thousand c one thousand two hundred d five hundred thousand e one hundred thousand f five thousand and two g

a 500,000

D Complete the everyday items with *a*, *e*, *i*, *o* or *u*.

- 1 h<u>e adphones</u>
- **2** a cr__d__t c__rd
- **3** m__n_y
- 4 a m__b_l_ ph__n_
- **5** a b__ttl__ of w__t__r
- **6** a w__tch
- **7** a b__x of t__ss___s
- 8 a l__pt__p
- **9** a m__g_z_n__
- **10** a w__ll__t

E SPEAK Work in pairs. Discuss the questions.

- 1 Where are you from?
- 2 How old are you?
- **3** What nationality are your parents?
- **4** What's the capital of your country?
- 5 What's in your bag?

GRAMMAR

A Choose the correct words to complete the sentences.

- 1 | 'm / 's from the USA.
- 2 We 's / 're Russian.
- 3 They isn't / aren't married.
- 4 You's / 're my friend.
- 5 She isn't / aren't American.
- **6** He 'm / 's 36 years old.
- 7 | isn't / 'm not from Sweden.

B Write questions and short answers.

1	you / Japanese			
	_ Are you Japanese	_ (?)	Yes, I am.	_ (+)
2	they / students			
		_ (?)		_ (+)
3	he / German			
		_ (?)		(-)
4	she / 18 years old			
		_ (?)		(+)
5	you / married			
		_ (?)		(-)

C Match the questions (1–4) with the answers (a–d).

1	What's your name?	а	Oakland.
2	How old are you?	b	It's in the USA.
3	Where are you from?	c	Susan.

D Complete the text with *a*, *an* or – (no article).

This is my bag. I us	sually carry ¹	apple,
2	mobile phone and ³	
keys Oh and 4	credit card	

E Choose the correct words to complete the sentences.

- 1 Is *this / these* your phone?
- 2 That / Those aren't my keys.
- 3 That / Those 's my book.

4 Where's that?

4 Are *this / these* your sunglasses?

FUNCTIONAL LANGUAGE

from Good Hi meet small Where

A Complete the conversation with the words in the box.

	lele	ieet siriali	
1		I'm Andrea	
E	ndreas. I'm Tia	you	s. I'm Tia.
A	oo, Tia.	_ to meet yo	ì.
E	Andreas?	_ are you fro	as?
A	village	n a ⁵	_ village
E	cago, but I liv		but I live in Paris.
E	Andreas? village	_ are you from	as? _ village

B Work in pairs. Practise the conversation in Exercise A. Use your own information.

Grammar Hub

1.1 Present simple *be*: positive and negative

	Positive	Negative	
	I am in this class.	I am not in this class.	
I'm in this class.		I'm not in this class.	
he/she/it	She is South Korean.	He is not South Korean.	
He/SHe/It	She's South Korean.	He isn't South Korean.	
you/we/they	They are from Japan.	We are not from Japan.	
you/we/they	They're from Japan.	We aren't from Japan.	

- We use *be* to talk about states, facts and personal details, e.g. name, nationality, age or status.
- We use a noun or subject pronoun (I, you, etc) before the verb be.

He's South Korean. NOT Is South Korean.

- We often use contractions when we speak.
- I am 20 years old. \rightarrow I'm 20 years old.
- In the negative contraction, we can also say: You're not, He's not, She's not, etc.

She isn't 24 years old. OR She's not 24 years old.

Be careful!

• We use you for one person <u>and</u> more than one person. Tony, you're in this class. Tony and Paola, you're in this class.

1.2 Present simple *be*: questions

Question	Positive short answer	Negative short answer
Am I in this class?	Yes, you are.	No, you aren't.
Are you married?	Yes, I am.	No, I'm not .
Is he/she/it French?	Yes, he/she/it is.	No, he/she/it isn't.
Are we in this class?	Yes, you/we are.	No, you/we aren't.
Are you married?	Yes, we are.	No, we aren't.
Are they friends?	Yes, they are.	No, they aren't.
		, .

 In questions, the subject pronoun (I, you, etc) comes after the verb be.

Am I in this class? NOT I am in this class?

• In negative short answers we can also say: No, you're not., No, he's not., No, she's not., etc.

Be careful!

• In positive short answers, we don't use contractions. Yes, she is. NOT Yes, she's.

Question word + <i>be</i> + subject + ?		
Age How old are you?		
Place	Where are you from?	
Thing	What's your name?	

1.3 a/an and plural nouns; this, that, these, those

- We use *a/an* with singular nouns.
- We use a with nouns that begin with a consonant sound (e.g. s, w) and an with nouns with a vowel sound (a, e, i, o, u).

	_		
a		a sandwich	
	a w allet		
	20	an email	
an	an airport		

• We don't use a or an with plural nouns.

	Singular	Plural
Add -s.	pen	pen s
Add -es to nouns	addres s	address es
that end -s or -ch.	wat ch	watch es
Change -y after a	countr y	countr ies
consonant to -ies.	nationalit y	nationalit ies
Some nouns are	man	men
irregular.	child	children
	person	people

	this	With a singular noun that's near	This is my bag here.
	that	With a singular noun that's far	That is Paola's bag over there.
A SO	these	With a plural noun that's near	These are our bags here.
	those	With a plural noun that's far	Those are your bags over there.
		1 6	

In questions, the verb be comes before this, that, these or those.
 Is that your bag over there? NOT That is your bag over there?

10 ARRIVALS 122 GRAMMAR HUB

Grammar Hub

1.1 Present simple *be*: positive and negative

- A Choose the correct form of be for each subject.
- 1 am / is / are 4 they am / is / are 2 you am/is/are 5 she am/is/are am/is/are 6 we am/is/are
- **B** Choose the correct form of *be* for each subject.
- **1** | ___am__ Italian. **2** We _____ married. **3** She _____ my friend. **4** It ______ 20 years old. **5** You _____ in class 4A. 6 Asim and Akil __ _ Egyptian.

C Rewrite the sentences in the positive and negative. Use contractions.

➤ Go back to page 3.

		POSITIVE (+)	NEGATIVE (-)
1	He is sorry.	He's sorry.	He isn't sorry.
2	They are friends.		
3	We are from Turkey.		
4	You are famous!		
5	It is Spanish.		
6	She is in this class.		

1.2 Present simple *be*: questions

- **A** Use the prompts to write questions and short answers.
- 1 you/married (?) ______No, I'm not. Are you married 2 your hometown / nice **3** they / your new shoes 4 he / in a relationship _ (-) 5 you/Turkish 6 you/a student
- **B** Write *be* in the present simple in each gap.

1	What	is	_your favourite food?
2	Where		you from?
3	How old _		you?
4	What		_your flight number?
5	Where		Max from?
6	How old		Cara?

➤ Go back to page 5.

1.3 a/an and plural nouns; this, that, these, those

A Complete the sentences with *a* or *an*.

1	MSU isa	university in Moscow.
2	Take	_ umbrella – it's raining!
3	Tonya is	French student.
4	Send me	email later.
5	Mexico is	country in South America.
6	This is	example.

B Complete the sentences with the plural form of the nouns in bold.

1	Are these your <u>keys</u>	? key
2	There are two	for you. sandwich
3	Where are my	? headphone
4	Harvard and Stanford are university	in the US
5	He has six different	! watch
6	Poland and Sweden are country	in Europe.

C Look at pictures (1–6) and choose the correct words to complete the sentences.



1 |s this/that/those your wallet?



2 Those/These/This are my sunglasses.



- 3 This/Those/These
- are my sandwiches. ➤ Go back to page 7.



4 Are these / those / that bags yours?



5 This/These/Those suitcase is really heavy!



6 Is those/that/this your pen?

1.1 Countries and nationalities

A Match countries (1-12) with the words in the box.

Brazil Chile China Egypt France India Italy Japan Portugal Spain Thailand Turkey











1	7	
2	8	
3	9	
4	10	
5	11	
6	12	

B Complete the table with the words in the box.

British Greek Russia Poland South Korean Swedish Switzerland Vietnamese

Country	Nationality
	-ian/-an
Colombia	Colombian
South Korea	¹ South Korean
2	Russian
	-ish
Finland	Finnish
3	Polish
Sweden	4
	-ese
Sudan	Sudanese
Vietnam	5
	Other
The Netherlands	Dutch
Greece	6
7	Swiss
the UK	8

➤ Go back to page 2

2.2 Describing appearance

A Complete the table with the words in the box.

bald a bea	rd glas	ses la	irge	
a moustache	short	slim	tall	
Face / head:				
Height:				
Build:				

B Match the descriptions (1–5) with the pictures (a–e).



- 2 She's got long, straight hair and glasses.
- **3** He's got red hair and a moustache.
- 4 He's got fair hair and blue eyes. 5 He's short and bald.
- ➤ Go back to page 14

1 Writing — Fill in a form with personal details

W− capital letters

- A Look at the visitor card. Where would you fill in a card like this?
- **a** At a university
- **b** On a plane
- **c** At work
- **B** Complete the visitor card with the words in the box.

07713 8765543 1997 10 months Poland Polish student

Visitor card		
Family name:	Kowalska	
Given name(s):	Marta Irena	
Nationality:	Polish	
Date of birth:	day 1 0 month 0 3 year	
Country of birth:		
Occupation:		
Passport number:	ZS 0067389	
Address in the UK:	24 Bridge Street, Leeds, LS5 7RT	
Email:	mkowalska23@polemail.com	
Phone number:		
What is the main re	ason for your visit?	
business / tourism / other		
I am here to do a	course at a university in Leeds.	
Duration of visit:		

Complete the rules in the box with words from the visitor card in Exercise B.

Capital letters	
You use capital letters for:	
• the names of countries	Poland
• the names of towns and cities	
 nationalities 	
• people's names	
• the personal pronoun'l'	

D Look at the student registration form. Find and correct five mistakes with capital letters.

Student	. registration
Family name:	puente
Given name(s):	Ricardo
Nationality:	mexican
Date of birth:	day 1 7 month 0 2 year 1 9 9 7
Country of birth:	usa
Occupation:	student
Address in the UK:	11 Lark Close, london, SW5 9JT
Email:	m.puente@hotmail.com
Phone number:	07665 456829
What is the main reason for studying English?	
business / tourism / other	
i want to study at university in the UK.	
Duration of visit:	2 weeks

WRITING

Imagine you are on a plane. Complete the visitor card. Remember to use capital letters correctly.

Visitor card		
Family name: Given name(s): Nationality: Date of birth: day month pear		
Country of birth: Occupation:		
Passport number:		
Email: Phone number:		
What is the main reason for your visit? business / tourism / other)		
I am here to do a course at Leeds University. Duration of visit:		

UNIT 1

Lesson 1.1, Listening, Exercise A 1.1 H = Helen V = Veronica P = Pilot

Audioscripts

- H: Excuse me, is this row 15?
- V: Yes. I'm in seat 15A.
- H: My seat is 15B. Hi, I'm Helen.
- V: Nice to meet you. I'm Veronica Martinez.
- **H:** That's a nice name. I like Spanish names.
- V: Thanks, but I'm not Spanish. I'm Mexican. I'm from Mexico. Where are you from?
- H: I'm Canadian, but I live in Mexico. My company's office is in Mexico City.
- P: Good morning, ladies and gentlemen. This is the 9.45 flight to Mexico City ...

Lesson 1.2, Listening, Exercise A 1.9 L = Lee C = Carlos

- L: Hello?
- **C:** Hi, Lee, it's Carlos. Where are you? Are you still in Tokyo?
- L: Oh, hi, Carlos! No, I'm not. I'm 1300 miles from Tokyo. I'm in China now.
- **C:** Wow! Where are you in China?
- L: I'm in Beijing.
- C: Cool. What's it like there?
- L: It's very busy in the centre. There are lots of new buildings and long streets. It's a big city.
- C: Is the food good?
- L: Yes, it is. I really like Chinese food.
- **C:** What's your next destination?
- L: I don't know. Maybe Shanghai, or maybe the countryside.
- C: Sounds fun! Send me more photos!
- L: | will!

Lesson 1.3, Listening, Exercise B 1.10 N = Narrator G = Guard W = Woman M = Man

- **N**: 1
- **G:** Excuse me, madam. Is this your bag?
- W: Yes, it is.
- **G:** I need to look inside. Oh, is this a bottle of water?
- W: Yes, it is.
- G: Sorry, bottles aren't allowed.

- W: Oh, of course. I'm sorry.
- **G:** Is there a laptop or a phone in this bag?
- W: No, there isn't.
- **G:** OK. You can go. Oh, wait! Are these your keys?
- **W:** Oh, yes, they are. Thank you so much!
- N: 2
- **G:** Excuse me, sir. Is that your bag?
- M: Yes, it is.
- **G:** Can you bring it here, please.
- M: Sure.
- **G:** Is your phone in this bag?
- M: Yes, it is.
- **G**: You need to take it out, please.
- M: Oh, OK.
- **G:** Thank you ... One more thing ...
- M: Yes?
- **G:** Are those your bags?
- M: No, they aren't. I think they belong to that family over there.
- G: I see. You can go.

UNIT 2

Lesson 2.2, Listening, Exercise B 2.5 W = Woman

W: My brother doesn't look like me.
We've both got long red hair, but
everything else is different. He's
short, and I'm not. I'm very slim, but
he isn't. He's got glasses. I haven't.
And he's got a beard. I definitely
haven't got a beard.

Lesson 2.3, Listening, Exercise A 7, F = Fiona K = Keisha

- F: I like this picture.
- **K:** This is on our first day. These are the people in my study group.
- F: Everyone looks so happy.
- **K:** Yes. They're all really friendly and lovely.
- F: Fantastic! So, who is who?
- **K:** The girl with dark, curly hair is Zoe. She's my best friend. She's a very funny person.
- **F:** Are any of your flatmates in this picture?
- **K:** Yes! Jody is my flatmate. She's got long hair.
- F: Has she got black hair?

- **K:** No, that's Alice. She's quite quiet, but I like her. This is Jody she's got long, blond hair.
- **F:** Is she tidy? It's good to have tidy flatmates.
- **K:** Yes, she is. She's quite serious and very tidy! I'm the messy one in our flat!

UNIT 3

Lesson 3.1, Listening, Exercise B 3.1 T = Tom V = Venus

- T: Hello, and welcome to Twenty-Two Minutes with me, Tom Fenn. Our guest today is Venus Mack, who is phoning in from California. Good morning, Venus.
- **V:** Hey, Tom. Hey, UK. Good evening from Los Angeles.
- T: You have two minutes to tell us about your typical day.
- V: OK, well, my name's Venus Mack, I'm 25 years old and I'm a late night DJ for a radio station here in L.A.! I live in a small house, and – uh – a typical day? My day is unusual because I get up at four o'clock in the afternoon. That's right! Four pm. So, first, I go for a long run. My dog, Bowie, comes, too. Then, I go home, have a shower and have breakfast – breakfast at 6 pm, right? - it's usually fruit and coffee. I leave home at around 6.30. I go to work by car. Everyone drives here in L.A.! I get to work at 8 pm. I love my job! I meet a lot of musicians, and some of them are on my show. This week it's a band – from the UK – called Reuben. My show starts at 10 pm and ends at 2 am. After the show, I work with my producer, Joel, and prepare for the next show. I finish work at 6 am and then I go to a café and have coffee with friends, and maybe some dinner, and then I go home to give Bowie his breakfast. I go to bed at around 9 am.
- T: Fantastic! Thanks, Venus.

Lesson 3.2, Listening, Exercise B 3.4 I = Ian A = Ali

- **I:** So, are you ready for screen-free week, Ali?
- A: Screen what?

160 WRITING 172 AUDIOSCRIPTS