
| Name: | |
|-------|--|
| | |
| Class | |

Pumpkins Worksheet 1

1 Complete the crossword.



| 2 | W | /rita | the | ansv | vers. |
|---|----|-------|-----|------|-------|
| _ | VV | rite | tne | ansv | vers. |

- 1 Are all pumpkins orange? No, they aren't.
- 2 Can you eat pumpkin seeds?
- 3 Do snails eat pumpkin leaves?
- 6 Can a pumpkin weigh more than 300 kilograms?

3 Read Pumpkins. Complete the sentences.

- 2 Some towns in the USA have pumpkin competitions in the ______.
- 3 Many people in the USA put a Jack-o-Lantern in a window to celebrate
- 4 Many people in the USA make pumpkin pie to celebrate _____ Day

| Name: | |
|--------|--|
| Class: | |

Pumpkins Worksheet 2

1 Read Pumpkins. Find in the text.

| 6 colours | 5 vegetables | 5 parts of a plant |
|---------------------|--------------|--------------------|
| gren | <u>onion</u> | seed |
| | | |
| | | |
| | | |
| | | |
| 1 type of transport | 3 animals | 2 festivals |
| | | |
| | | |
| | | |

2 Read and match.

- 1 Pumpkins can be orange, red, brown, —
- 2 Pumpkins belong to the same family
- 3 The best time to plant a pumpkin seed is
- 4 Pumpkin flowers
- 5 Three weeks after pollination, the pumpkin
- 6 In the USA, there are pumpkin competitions
- 7 Giant pumpkins can weigh
- 8 You can make bread, soup and
- 9 You can make a scarecrow with

as courgettes and melons.
a pumpkin head.
in the autumn.
are yellow.
grey, green or yellow.
at the end of spring.
is small and green.
more than 750 kilograms.

cakes with pumpkins.





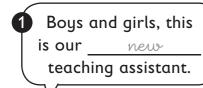
3 Write.

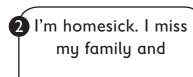
Before reading *Pumpkins*, I didn't know that ...

Name: _____

Pumpkins Worksheet 3

1 Who says what? Match and write.





in San Francisco.

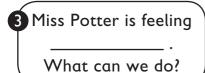






is 25th November.
It's Thanksgiving Day
in the USA.

Don't ____ a mess, children.







6 There's something we want you to

2 Write Miss Potter's answers.

Where are you from?

San / I'm / Francisco / USA / the / from / in

I'm from San Francisco in the USA.

Do you like London?

London / I / very / much / like / Yes

Who's your favourite pop star?

I / star / got / pop / haven't / favourite / a

Do you play any sports?

sometimes / I / tennis / play

What languages do you speak?

English / Spanish / and / speak / $\rm I$

3 Label the ingredients for pumpkin pie.









<u>butter</u>







| Name: |
|--|
| Class: |
| Pumpkins Worksheet 4 |
| 1 Find the picture. Write the page number. |
| On page Eduardo is showing Miss Potter photos of his family. On page Miss Potter is going to have a slice of pumpkin pie. On page Eduardo and Lily are peeling a pumpkin. On page the children are asking Miss Potter questions. On page Miss Potter is looking at the Golden Gate Bridge. |
| Alice very house assistant photos on delicious Day humour classroom |
| Miss Potter is a teaching 1 She is popular, easy to talk to, helpful and she has a great sense of 2 But she's unhappy. She misses her family and friends in San Francisco. |
| Eduardo, Sophie, Tom, 3 and Lily decide to make Miss Potter a |
| oumpkin pie for Thanksgiving Day. They find a recipe 4 the Internet. Then they make the pie at Sophie's 5 |
| On Thanksgiving 6, Lily asks Miss Potter to come to the 7 In the classroom, the children are waiting to surprise Miss Potter. There are decorations on the wall, there's the pumpkin pie and there are 8 of San Francisco to make Miss Potter feel at home. |
| Miss Potter is 9 happy. And the pumpkin pie is 10 |
| 3 What do you think? Complete the sentences. |
| I think A Pie for Miss Potter is a story. (great, good, boring, wonderful, sweet) |
| My favourite characters are and |
| My favourite moment is on page when |
| |

© Macmillan Publishers Limited 2012

I give the story _____ out of ten.

SHOTOCOPIABLE

Answer Key

Pumpkins

Worksheet 1

1 Complete the crossword.

1 bee, 2 leaf, 3 flower, 4 pot, 5 soil, 6 roots, 7 stem, 8 pollen

2 Write the answers.

1 No, they aren't. 2 Yes, you can. 3 Yes, they do. 4 No, they aren't. 5 Yes, they do. 6 Yes, it can.

3 Read Pumpkins. Complete the sentences.

1 spring, 2 autumn, 3 Halloween, 4 Thanksgiving

Worksheet 2

1 Read Pumpkins. Find in the text.

colours: grey, yellow, green, orange, brown, red

vegetables: onion, pumpkin, cucumber, aubergine, courgette

parts of a plant: seed, roots, stem, leaves, flowers

type of transport: boat animals: snail, bee, cow

festivals: Halloween, Thanksgiving Day

2 Read and match.

- 1 Pumpkins can be orange, red, brown, grey, green or yellow.
- 2 Pumpkins belong to the same family as courgettes and melons.
- 3 The best time to plant a pumpkin seed is at the end of spring.
- 4 Pumpkin flowers are yellow.
- 5 Three weeks after pollination, the pumpkin is small and green.
- 6 In the USA, there are pumpkin competitions in the autumn.
- 7 Giant pumpkins can weigh more than 750 kilograms.
- 8 You can make bread, soup and cakes with pumpkins.
- 9 You can make a scarecrow with a pumpkin head.

3 Write.

Pupils' own answers.

Worksheet 3

1 Who says what? Match and write.

1 new c, 2 friends f, 3 homesick a, 4 Thursday d, 5 make b, 6 see e

2 Write Miss Potter's answers.

- 1 I'm from San Francisco in the USA.
- 4 I sometimes play tennis.
- 2 Yes, I like London very much.
- 5 I speak English and Spanish.
- 3 I haven't got a favourite pop star.

3 Label the ingredients for pumpkin pie.

1 butter, 2 eggs, 3 sugar, 4 flour, 5 spices, 6 pumpkin, 7 milk

Worksheet 4

1 Find the picture. Write the page number.

1 page 19, 2 page 26, 3 page 22, 4 page 17, 5 page 26

2 Complete the story with the words in the box.

1 assistant, 2 humour, 3 Alice, 4 on, 5 house, 6 Day, 7 classroom, 8 photos, 9 very, 10 delicious

3 What do you think? Complete the sentences.

Pupils' own responses to the story.