

1 Look, find and write.

forest mountain countryside river café lake

2 Sam is on the



- 1 The cows are in the <u>COUNTRYSIDE</u>
- - **3** The mums are in the **4** Alice is next to the 5 Benny is in the _____
 - 6 Lily is in the _____.









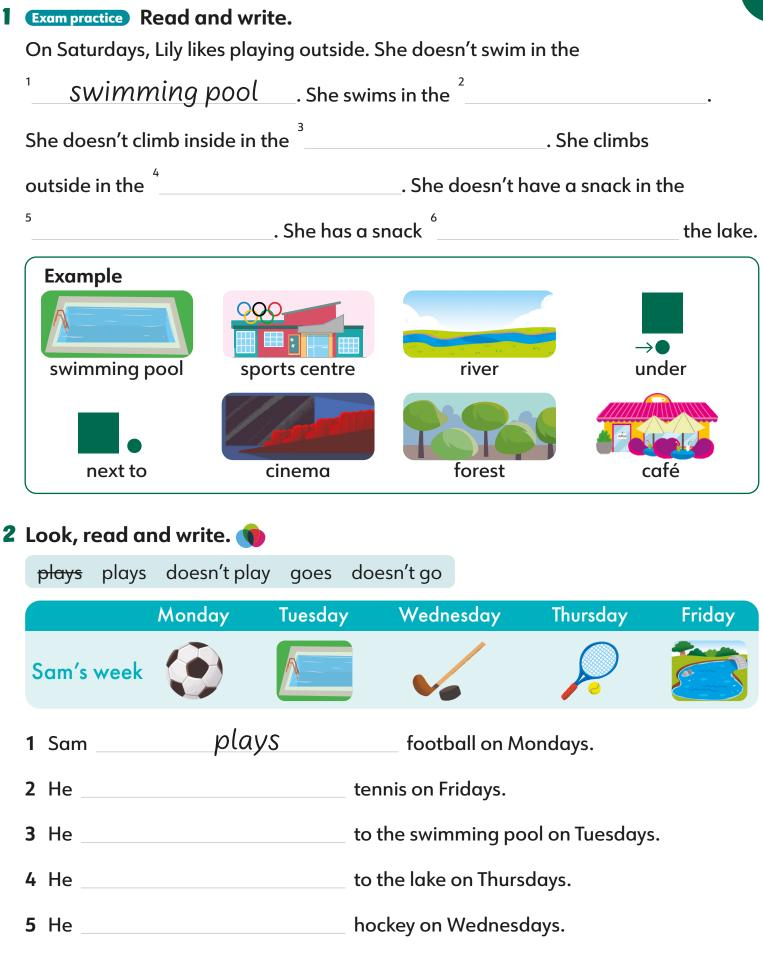
2 Match and write.

swimming pool forest cinemo	a restaurant sports centre	
1 Let's climb trees	• in the	_!
2 Let's have lunch	b in the	_!
3 Let's play badminton	c c in the	!
4 Let's swim	d in the	_!
5 Let's learn about monkeys	-•• forest	!

58 🔇 fifty-eight 🛛 I can read and write ten words for free-time places 😑







I can read and write about weekly activities 😑



fifty-nine >

59

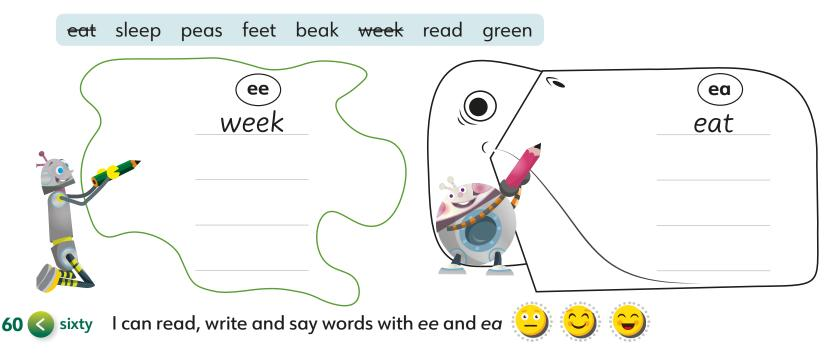
Write the letters ee or ea. Listen and say.



2 5^{2} Listen and circle the letters ee and ea. Listen again and say the chant.



3 Write the words with ee on the green shape and the words with ea on the beak.



Althe Fun Tower

Lesson 4 Explore the story (

After you read


1 Think about the story. Circle *True* or *False*.



1	It's nine o'clock in the morning.	True / False
2	The activities start at 11 o'clock.	True / False
3	The children go down the slide to the swimming pool.	True / False
4	A robot works in the cinema.	True / False
5	They see a film about a forest in the cinema.	True / False
6	They see the robot and feel scared.	True / False

2 Choose and draw a picture from the film. Write.

countryside forest river lake mountain plants flowers bush rock snake bear bird fox

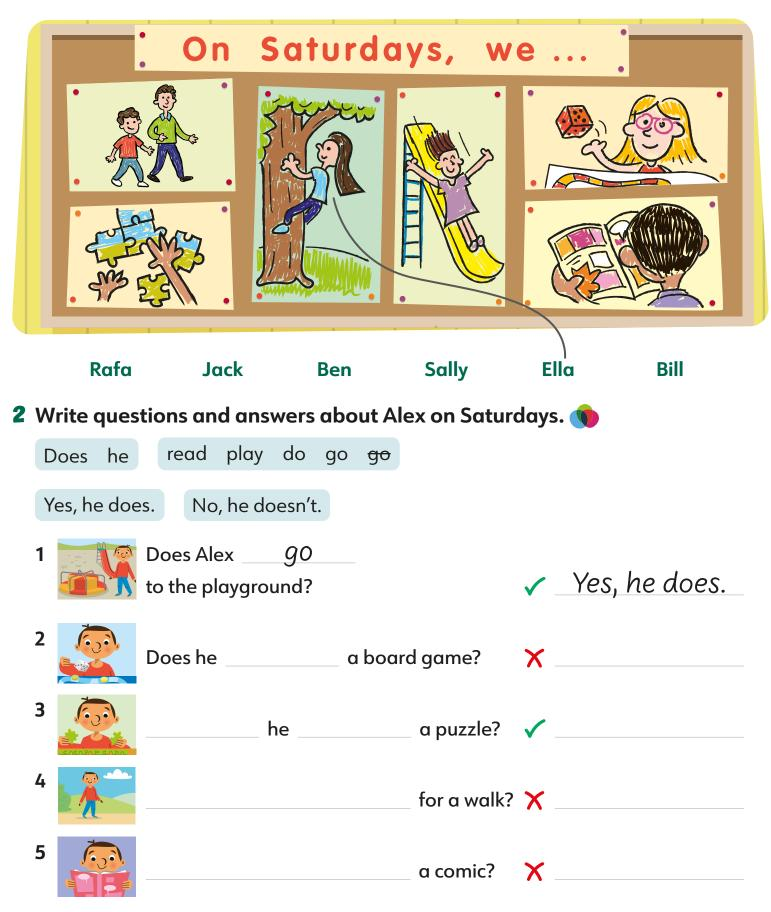


In my film, there



I can read and understand the story 😑

Exampractice Listen and draw lines.





After you read Read the brochure on Pupil's Book page 62 again. Match. **a** Clue One 1 He helps you find the treasure. -**2** You read this and look for the treasure. 3 You play here. 4 You eat this then look for the treasure. 5 You sleep here. 2 🚳 Make a clue. Choose, write and draw. 🥎 river lake mountain tree bush wall in behind on Clue Go to the . Look for a The clue is the .

I can read a brochure and use pictures to help me understand

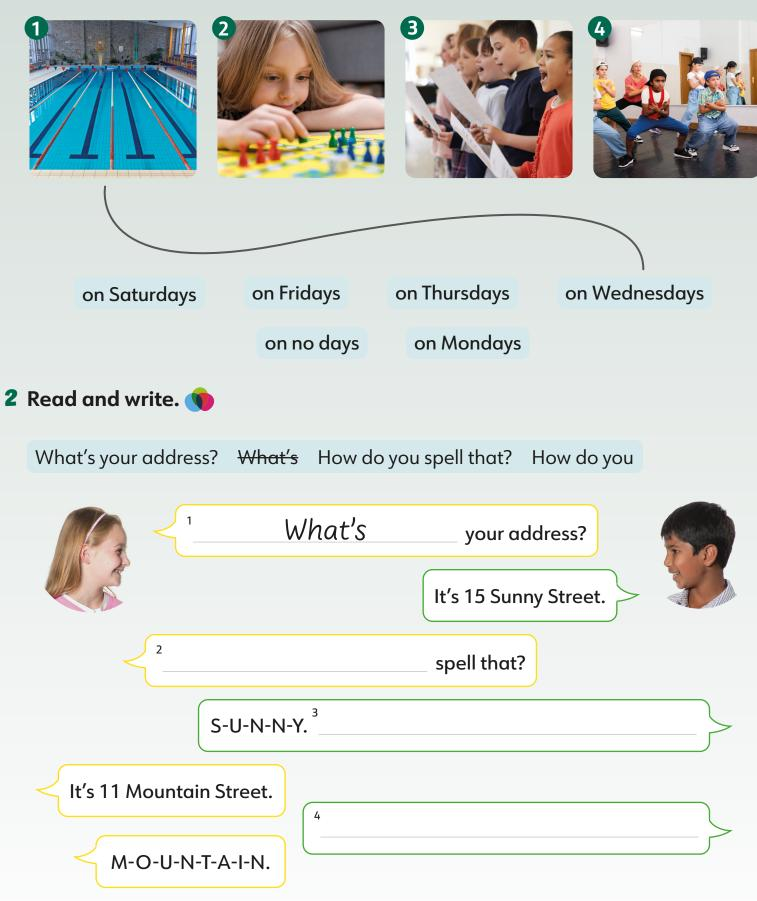




1

Real-world communication

54 Listen and match the activities to the days.







1 Circle the commas. 🌒



Name: Mary Round Age: 8 Address: 19 Verikar Road, London, UK Phone number: 173 5410 School: Waterford School Favourite activities: going for a walk, playing board games, playing football



2 Complete the form for you. Stick a photo or draw a picture.Remember to use commas. (1)

Saturday Club	
Name:	
Age:	
Address:	
Phone number:	
School:	
Favourite activities:	

I can complete a form with my personal details and use commas







Which word is different? Why? swimming pool lake sports centre

1 Read and write.

board games forest countryside mountain swimming pool lake sports centre restaurant



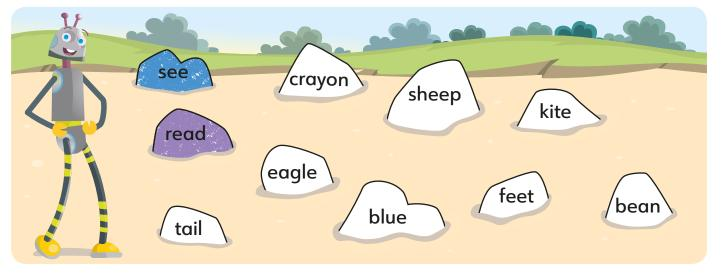
1	You see fish here.	in a	lake
2	You see cows and sheep here.	in the	
3	You play these with your family.		
4	You eat here.	in a	
5	You climb a tree here.	in a	
6	You have swimming classes here.	in a	
7	You play badminton here.	in a	
8	You walk up and down this.	α	

2 Write sentences about Archie's week. Draw the activities he does.

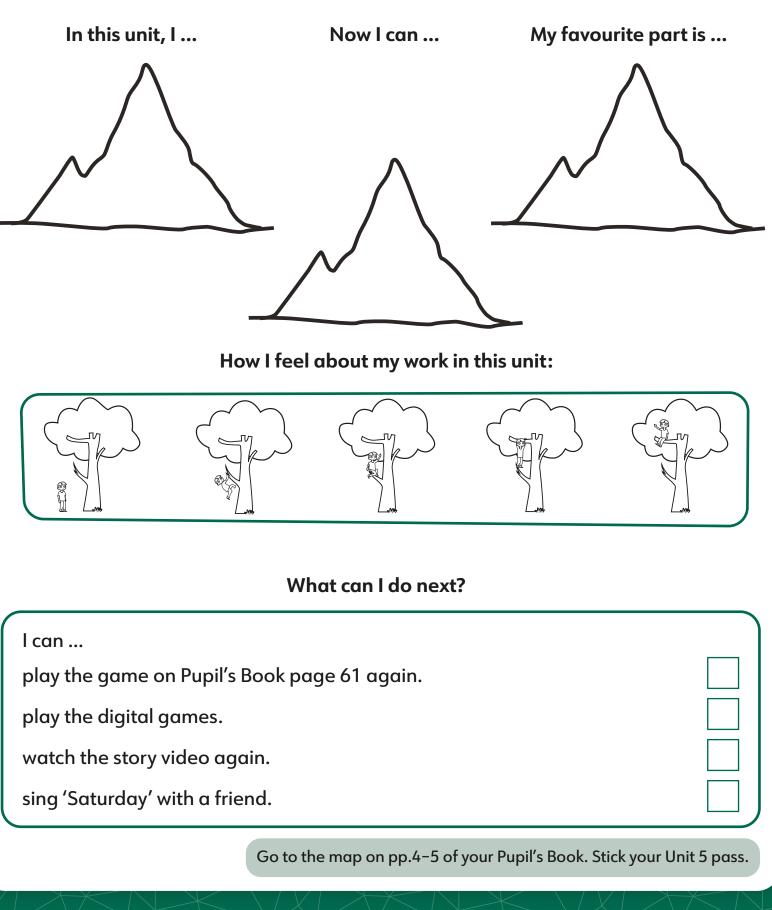
1	Archie	a board game doesn't play	
	Archie	doesn't play	
2	doesn't o	do He a puzzle	
3	comics	reads He	
4	He a	walk goes for	

 3 Look. Ask and answer the que do go for play go read Yes, she does. No, she doesr 		na.
On Sundays	1 Does Lena	play a board game?
and the second	Yes, s	he does.
×	2 Does she	a puzzle?
	3 Does she	a comic?
	4 Does she	a walk?
	5 Does she	to the playground?

4 Colour the rocks with ee words blue and the rocks with ea words purple. There are four extra words.



Read. Draw and write your answers. Then colour and tick (\checkmark).





 Look and read. Put a tick (✓) or a cross (X) in the box. There are two examples.

