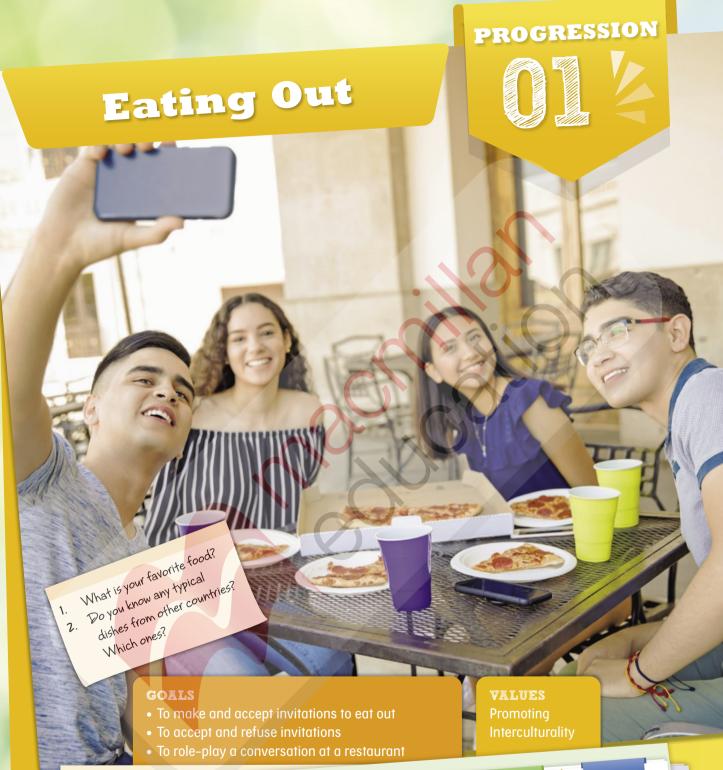


CONNECT DISCOVER EXPAND CREATE



VOCABULARY

Restaurants Menus

GRAMMAR

Would to make invitations, requests, and offers (affirmative and interrogative)

LISTENING

- Listening to people making invitations to eat out, and accepting and refusing them
- Listening to people ordering meals at a restaurant

READING

 Reading restaurant reviews and web sites

SPEAKIN

 Role-playing a conversation at a restaurant

WRITING

 Making a menu and writing a conversation at a restaurant

$oldsymbol{1}$. Complete the restaurant social media page with the words in the boxes.

organic

dichac

aulinara

brookfact

Urcakiazi	Cigarie
www.restaurants.getgoing3	
Mexican & lunch Family Style Restaurant	Monkey Cave Restaurant 312 ratings ★★★★ 5,320 likes – 3,100 talking about this
	Ourconcept is based on traditional Mexicanmade with fresh,products.
	12 th Street between 5 th Ave. and the waterfront Puerto Morelos – Mexico 981 5532188 Today: 8:00 a.m. – 5:00 p.m. monkeycave.com free Wi-Fi

2. Look at the social media page again and answer the questions.

a.	Is th <mark>is restaurant well rated?</mark>
b.	How many people like it?
C.	What kind of restaurant is it?
d.	Does it have free Internet?



Listen to the conversation and write T (True) or F (False).

α.	Betty went to the restaurant once.	\bigcup
b.	Charlie's parents didn't like the food.	0
C.	Charlie and Betty looked at photos of the dishes.	0
d.	Charlie thinks it is better to make a reservation.	0
e.	The reservation will be at 2:00 o'clock.	



4. Read the sentences and underline the correct answers.

Betty: Would you like to have lunch there on Friday?
Charlie: Yes, I'd love to.

- a. Betty asks a question about likes and dislikes / makes an invitation.
- b. Charlie accepts the invitation / refuses the invitation.
- c. Would you like is followed by a verb in the **present form** / **infinitive form**.



Would you like to...? is a more formal way to invite somebody than Do you want to...?

I'd love to is the contracted form of I would love to.

- 5. Unscramble the invitations and match them with the answers.
 - 1. a / Would / eat / like / hamburger / to / you?
 - 2. dinner / us / you / join / Would / like / to / for?
 - 3. like / Would / lemonade / a / you?
 - 4. Chinese / you / food / Would / have / to / like?

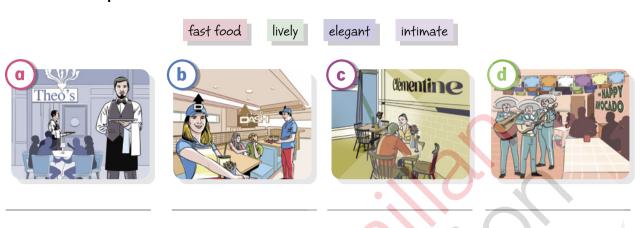
- a. I'd love to. I'm very thirsty.
- **b.** Yes, I like that food very much.
- c. Thank you. That's very kind of you.
- **d.** Sounds great. I love meat.
- 6. Look at the pictures and write the corresponding invitations. Then work in pairs. Take turns making and accepting invitations.



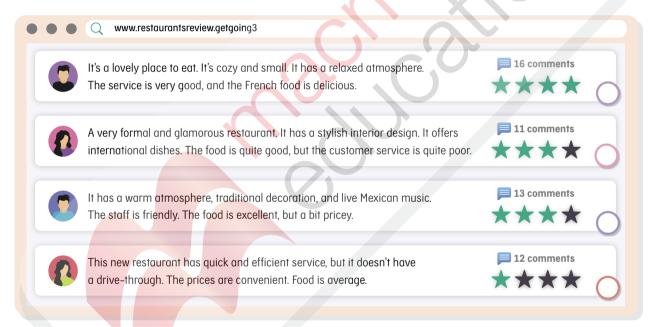




Look at the pictures and label the restaurants with the words in the boxes.



2. Match the reviews with the restaurants in Activity 1.



3 .	Listen to the conversation and check the restaurant Emily and Alex are planning to go to.
	a. elegant c. intimate
	b. fast food d. lively
4 .	Listen again and answer the questions.
	1. When are they planning to go there?
	2. What kind of restaurant is it?
	3. What are they planning to eat?



5. Read the questions and responses from the conversation in Activity 3 and write A (accept) or R (refuse).

Conversation 1

- A: Would you like to have a hamburger after school?
- **B**: Oh, sorry, but I'm trying to eat less meat.

Conversation 2

- A: Would you like to check it out together?
- B: Definitely!

Conversation 3

- **A:** Would you like to try their specialty pizza? It has olives and mushrooms.
- B: No. thanks. I don't like mushrooms.

6. Read the responses and complete the table.



- a. No, sorry. I...
- c. Sounds great!
- e. I'd love to!

- b. I'd love to, but...
- d. Thanks, but...
- f. Sure!



An intercultural society accepts and respects all cultures. It also promotes interaction between them. Do you have friends or neighbors from other cultures? If so, how do you interact with them?

Complete the conversation with suitable responses to the invitations. You can use some responses from Activity 6.

Jason: Hi, Claire! Would you like to go to *The Happy* Claire: Great! Avocado? Jason: Would you like to go today? Claire: I don't know that restaurant. Claire: c) Jason: They have traditional Mexican food. Would you like to try it out? (refuse) What about tomorrow? Claire: a) ! (accept) Jason: Perfect! Jason: The tacos are delicious. Would you like some? Claire: b) (refuse) What else do you recommend? Jason: The chilaquiles and mole are spectacular.

- f 8 . Work in pairs. Role–play a conversation inviting your partner to eat out. Follow the steps.
 - Write the conversation. Include responses to accept and refuse invitations or suggestions.
 Give reasons when you refuse. Look at the conversation in this lesson to guide you.
 - Check grammar and spelling.

- Rehearse the conversation. Pay attention to pronunciation and intonation to make it sound natural.
- Role-play the conversation for the class.

Complete the menu with the words in the boxes.





Listen and write T (Thomas) or C (Cindy) next to the items they order from the menu in Activity 1.

- Listen again and circle the correct answers.
 - a. The waiter says...

- Are you ready to order?
- 2. May I take your order?

- b. Cindy wants her water...
- plain

2. mineral

- c. Thomas wants his steak...
- rare

- 2. medium
- 4. Read the sentences and write O (offer) or R (request).
 - a. I would like grilled salmon with roasted veggies.
 - b. What would you like to drink?
 - c. I would like the New York sirloin steak with mashed potatoes.
 - d. I'd like a soda, please.

- 5. Read the next part of the conversation at the restaurant and underline an offer and circle two requests.

Waiter: Would you like some dessert? Cindy: I'd like the apple pie, please. Waiter: Excellent choice. What about you, sir? Thomas: No dessert for me, thank you, that's all. I would like the check, please. Waiter: Sure, I'll bring it right away.





6. Complete the conversation between another customer at *Sophia's* and the waitress. Use the phrases in the boxes.

Plain or mineral Anything e	lse would you like	I'd like Are you ready	some dessert afterwards
Waitress: a)	to order?	Waitress: f)	?
Joan: Yes. b) the Greek salad, please.	_ the barbecued chicken and	Joan: No, that's all, thank	KS.
Waitress: And, what c) Joan: Water, please.	to drink?	1	ZI, ID
Waitress: d) Joan: Mineral, please.	?		
Waitress: Would you like e) Joan: Yes, I'd like the chocolate	? e cake, please.		

7. Classify the foods and drinks in the chart.

shrimp green salac	mineral water ice	e cream pork ribs	lemonade baked p	otato Theo's salad
chocolate crêpes	grilled vegetables	ice cheesecake	bean salad T-bon	e steak fruit juice
Main Dishes	Side Dishes	Salads	Desserts	Drinks

8. Work in pairs. Look at the dishes some people are going to order and take turns being the server and the customer. Use the prompts in the boxes to help you.



Assessment

- 1. Work in groups of four. You are going to open a new restaurant in town. Decide on what kind of restaurant it will be and its name. Be creative.
- 2. Write a short text describing and promoting your restaurant. Use adjectives to describe the place and the food.
- Create your menu on a sheet of recycled paper.
- 4. Write a conversation at the restaurant in your notebook. Role-play it for the class.



WHAILE

Self-Assessment

1. Check () the option that is correct for your progress.

I can	True	I need help
use voc <mark>abulary related to r</mark> est <mark>aurants</mark> and menus.		
make invitations using the modal verb would and accept or refuse them.		
make offers and requests at a restaurant.		
role-play a conversation at a restaurant.		

2. Read the table above and identify what you need to review. Discuss, in pairs, how you can improve those areas of opportunity. Write down the actions needed.

Action		Date
	-	
	-	
	_	







Get Going is a four-level *Bachillerato Oficial* series fully aligned to the current **MCCEMS** Program designed to successfully cover each semester's contents and teaching hours.

The series develops all four skills in a balanced way and integrates mandatory language elements from the program through smooth learning sequences based on real-life contexts.

Get Going is the key to entering the world of culture behind the English language.

- Online resources via QR codes:
 - Class audio tracks
 - Downloadable audio scripts
 - Socio-emotional Skills worksheets
 - Videos
 - · Video worksheets
 - Language and Culture worksheets
 - Interactive assessment







	Connect	Discover	Expand	Create
CEFR	A1	A1+	A2	A2+
CENNI	3	4	5	6

