



Match and say.

do rope

play your toes

speak the guitar

climb a tree

touch Vietnamese

jump taekwondo



UNIT 5 LESSON 2

GRAMMAR 1

Can you play the guitar? Yes, I can. / No, I can't.



1

Listen, read, and say.





2 Write.

1 Can you speak English?	
2 Can you climb a tree?	
3 Can you do taekwondo?	
4 Can you play the guitar?	

5 Can you jump rope?



3 Ask and answer.

Can you speak Vietnamese?

No, I can't.








UNIT 5 LESSON 3 **SOUNDS GREAT**




Listen and chant.

The teacher is under A big, green tree. "This is a bean. Repeat after me!"





Listen, say, and color.



ea





bean



teacher



tree



Write and match.

ea





_ cher



gr____n





tr_



A Read the chant and underline ea and ee.





UNIT 5 LESSON 4 FICTION READER

1	Look at the picture and read the first two lines of the
Ξ	narrative song. Then check (🗸).

l	Where does the story begin?					
		In the forest.		In the ocean.		
2 What is the queen's problem to be solved?						
		She needs a rabbit's liver.		She needs a doctor.		



 $\binom{1}{47}$ Listen and read the narrative song.

The Rabbit's Liver

The Dragon Queen lives under the sea. She's very sick.

"Our gueen needs to eat the liver of a rabbit," the doctor says.

The Turtle volunteers to search for a rabbit. He goes to the surface and finds a rabbit. He persuades the Rabbit to visit the sea.

"The ocean is awesome! And we have a wonderful palace!" the Turtle says.

"It sounds great" the Rabbit replies. "But I can't swim."

"Don't worry, I'll help you."

And the Rabbit goes into the water riding on the Turtle's shell.

The Rabbit enters the palace. Now he is a prisoner.

"I need to eat your liver" the queen says.

The Rabbit is scared. But he quickly gets an idea.

"No problem, Your Majesty. But my liver is in a secret place in the forest. Please let the Turtle take me back to the surface, so I can take my liver and bring it to you."

The queen gives permission, and the Turtle goes back up with the Rabbit.

"Thank you for the ride," the Rabbit says.

"But ... What about your liver?" the Turtle asks.

"Oh, wait right here ..." And the Rabbit hops off into the forest ... never to return again.





Read the narrative song again. Was the queen's problem resolved? Why / Why not?





Listen, point, and say.



1 fly



2 swim



3 hop



4 sing



5 walk



6 ride a horse



Read and circle.

1 Can you swim? Yes, I can. / No, I can't.

2 Can you hop? Yes, I can. / No, I can't.

3 Can you walk? Yes, I can. / No, I can't.


4 Can you fly? Yes, I can. / No, I can't.

5 Can you ride a horse? Yes, I can. / No, I can't.

6 Can you sing? Yes, I can. / No, I can't.



Complete the quiz. Ask and answer.



UNIT 5 LESSON 6

GRAMMAR 2

I / He / She / They can sing.
I / He / She / They can't swim.



1

Listen, read, and say.





2 Sing and act. I Can Do It!

I can speak Vietnamese, I can do taekwondo. I can swim, I can hop, I can touch my big toe.

I can play the guitar, I can jump up high. But I can't, no, I can't, I just can't fly!





1 Look and complete.



This is my interview with Kwon Lee, a music teacher from South Korea.



Kwon Lee

What's special about Korean music? It's old and new. Traditional Korean music uses special instruments, for example, the gayageum. It's similar to a guitar, but with more strings.

Can you play the gayageum? Yes, I can. It makes magical sounds.

What about modern music?
K-pop is a great example! It started about 30 years ago and is now popular all over the world!

children information interview music

This is an
It's in a magazine for
It's about in Korea.
The objective of the text is to give

- 2 Read the text. Then circle.
 - 1 The questions / answers appear in bold print.
 - 2 Bong Cha asks / answers the questions.
 - 3 K-pop is a musical instrument / kind of music.



3 Check (✔) the gayageum.





THINK TWICE

- 1 What do you think the K in K-pop means?
- Find the answer online and check.

UNIT 5 LESSON 8 SPEAKING TIME

Listen to three children reacting to K-pop. Order the video screens (1-3).







Listen again and match. Who says this?

Mmm. Grayson

Whoa! Jasmine

Yes! Kaylee



3 Talk about K-pop. Follow the steps.

- 1 Listen to a K-pop song for kids.
- 2 React using Yes!, Whoa!, or Mmm.
- **3** Sit in groups.
- **4** Talk about your reactions to the song.

REMEMBER!

- Use the right tone of voice.
- Ask questions: What do you think? Do you like the song? And you?







